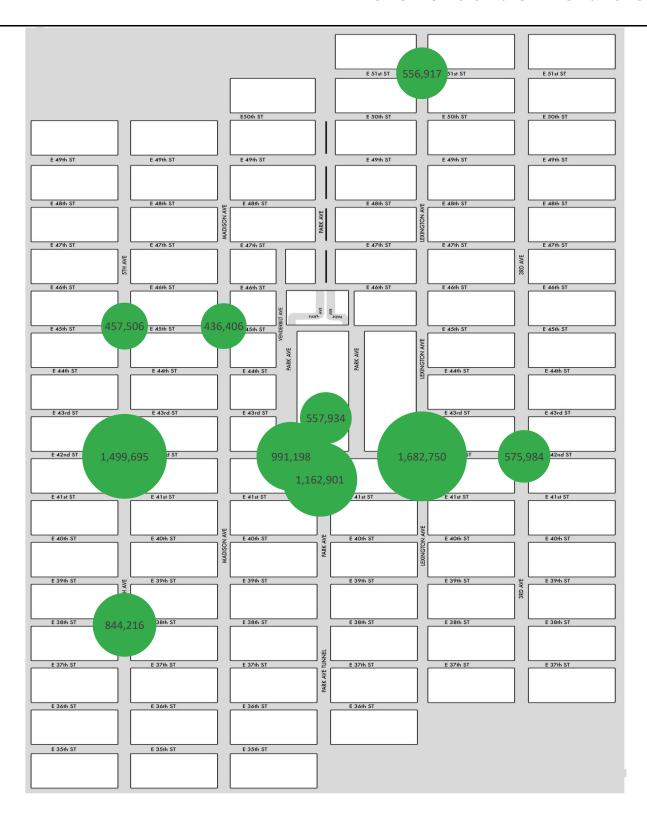
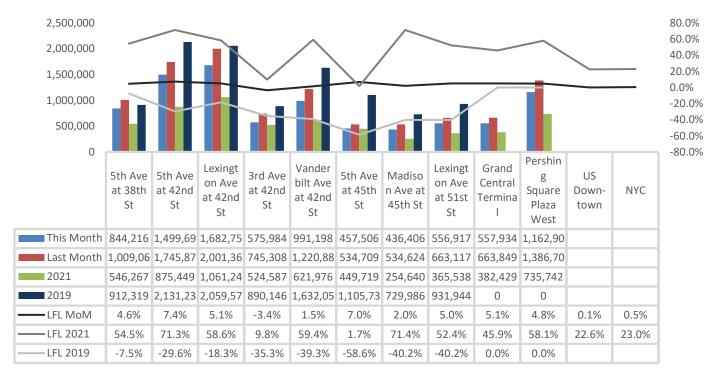


Pedestrian Report Grand Central Partnership

Мар

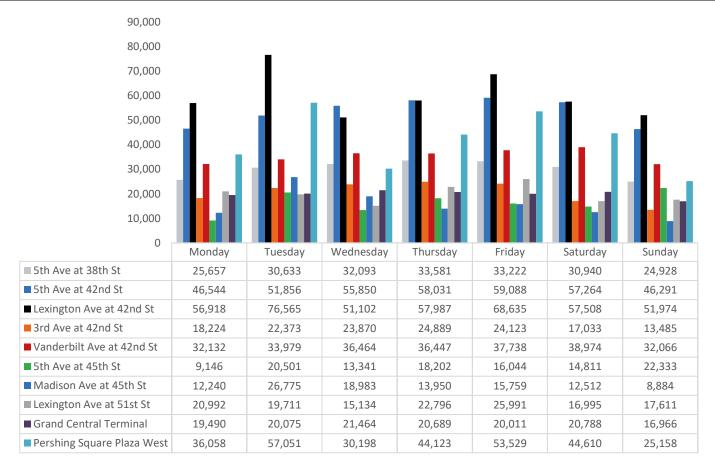






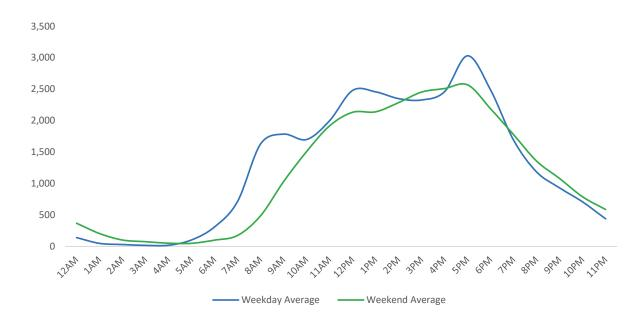
^{*}Throughout this report, month-on-month trends are calculated using daily averages

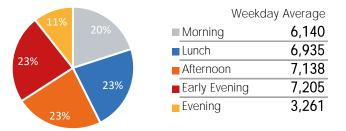
Average Pedestrian Counts by Weekday

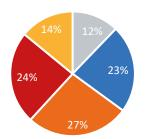


^{*}counts for Grand Central Terminal are only for the entrance to Grand Central Terminal corner of Vanderbilt Ave and 42nd St.

	Monday	Tuesday	Wednesday	Thursday	Friday	Saturday	Sunday
October Daily Average	25,657	30,633	32,093	33,581	33,222	30,940	24,928
September Daily Average	25,894	29,483	33,546	32,470	31,519	27,489	21,412
MoM% Change	-0.9%	3.9%	-4.3%	3.4%	5.4%	12.6%	16.4%
2021 Daily Average	19,085	18,119	18,426	23,453	23,755	18,747	14,983
% v 2021 Change	34.4%	69.1%	74.2%	43.2%	39.9%	65.0%	66.4%
2019 Daily Average	32,972	38,369	35,601	39,562	34,938	23,332	23,307
% v 2019 Change	-22.2%	-20.2%	-9.9%	-15.1%	-4.9%	32.6%	7.0%

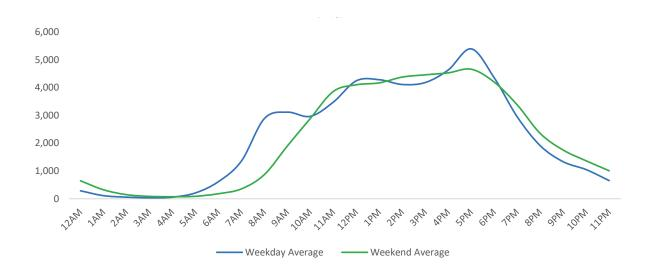


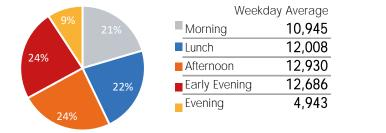


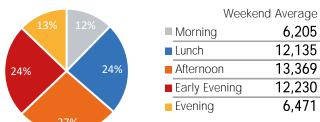


Weeken	d Average
■ Morning	3,302
Lunch	6,189
Afternoon	7,250
■ Early Evening	6,532
Evening	3,811

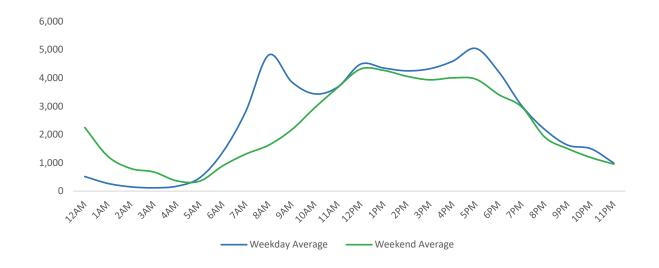
October Daily Average	Monday 46,544	Tuesday 51,856	Wednesday 55,850	Thursday 58,031	Friday 59,088	Saturday 57,264	Sunday 46,291
September Daily Average	46,174	49,717	57,253	55,151	53,532	49,299	38,048
MoM% Change	0.8%	4.3%	-2.4%	5.2%	10.4%	16.2%	21.7%
2021 Daily Average	29,773	30,464	32,538	36,527	33,930	30,974	24,657
% v 2021 Change	56.3%	70.2%	71.6%	58.9%	74.2%	84.9%	87.7%
2019 Daily Average	80,207	83,391	79,365	87,739	88,654	68,361	45,093
% v 2019 Change	-42.0%	-37.8%	-29.6%	-33.9%	-33.3%	-16.2%	2.7%

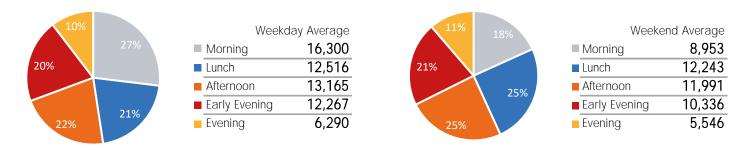




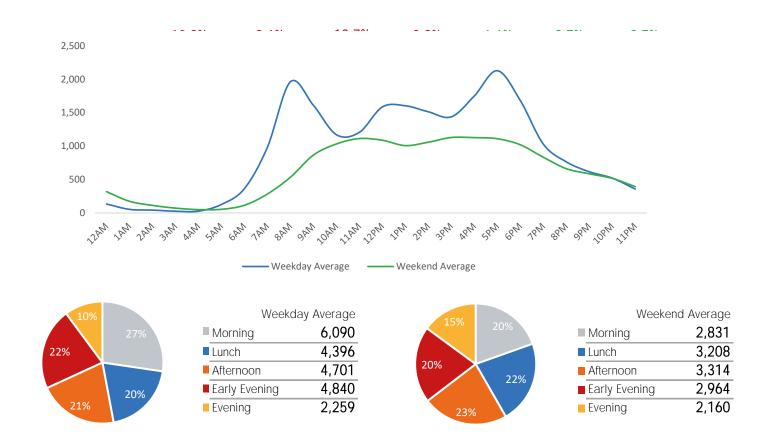


October Daily Average	Monday 56,918	Tuesday 76,565	Wednesday 51,102	Thursday 57,987	Friday 68,635	Saturday 57,508	Sunday 51,974
September Daily Average	66,099	69,393	53,355	54,943	63,402	50,803	42,276
MoM% Change	-13.9%	10.3%	-4.2%	5.5%	8.3%	13.2%	22.9%
2021 Daily Average	41,308	38,355	35,497	45,045	43,643	35,861	25,604
% v 2021 Change	37.8%	99.6%	44.0%	28.7%	57.3%	60.4%	103.0%
2019 Daily Average	74,949	79,658	78,470	90,274	89,624	57,752	44,167
% v 2019 Change	-24.1%	-3.9%	-34.9%	-35.8%	-23.4%	-0.4%	17.7%

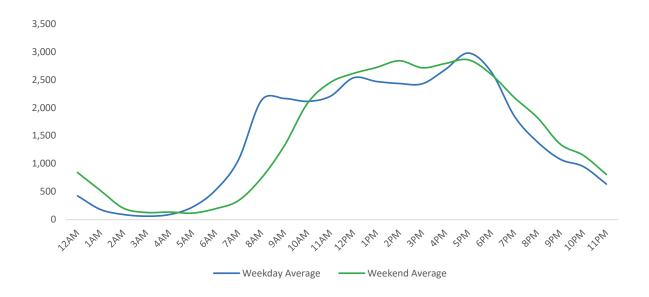


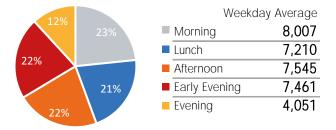


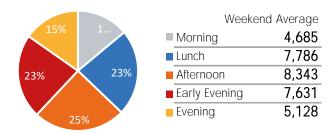
	Monday	Tuesday	Wednesday	Thursday	Friday	Saturday	Sunday
October Daily Average	18,224	22,373	23,870	24,889	24,123	17,033	13,485
September Daily Average	20,288	24,751	26,722	25,597	23,750	15,665	12,289
MoM% Change	-10.2%	-9.6%	-10.7%	-2.8%	1.6%	8.7%	9.7%
2021 Daily Average	19,141	18,061	19,839	22,872	21,828	15,701	13,704
% v 2021 Change	-4.8%	23.9%	20.3%	8.8%	10.5%	8.5%	-1.6%
2019 Daily Average	34,364	41,018	38,641	42,643	33,777	17,799	14,295
% v 2019 Change	-47.0%	-45.5%	-38.2%	-41.6%	-28.6%	-4.3%	-5.7%



October Daily Average	Monday 32,132	Tuesday 33,979	Wednesday 36,464	Thursday 36,447	Friday 37,738	Saturday 38,974	Sunday 32,066
September Daily Average	31,980	33,255	39,517	37,686	37,171	36,397	28,169
MoM% Change	0.5%	2.2%	-7.7%	-3.3%	1.5%	7.1%	13.8%
2021 Daily Average	19,630	20,302	21,904	24,521	24,473	24,982	19,683
% v 2021 Change	63.7%	67.4%	66.5%	48.6%	54.2%	56.0%	62.9%
2019 Daily Average	58,557	59,721	57,077	63,673	68,954	58,778	41,254
% v 2019 Change	-45.1%	-43.1%	-36.1%	-42.8%	-45.3%	-33.7%	-22.3%

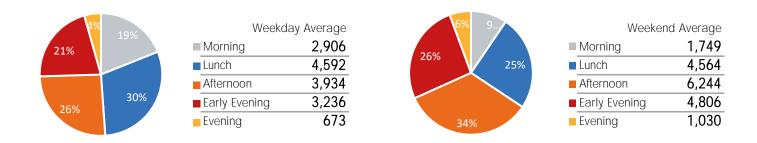




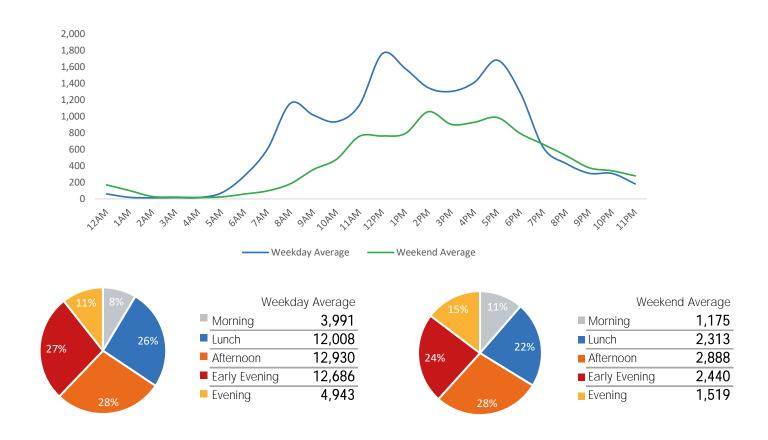


October Daily Average	Monday 9,146	Tuesday 20,501	Wednesday 13,341	Thursday 18,202	Friday 16,044	Saturday 14,811	Sunday 22,333
September Daily Average	10,279	19,052	13,222	17,069	15,751	13,395	18,175
MoM% Change	-11.0%	7.6%	0.9%	6.6%	1.9%	10.6%	22.9%
2021 Daily Average	13,399	15,959	11,238	16,188	24,555	20,076	11,016
% v 2021 Change	-31.7%	28.5%	18.7%	12.4%	-34.7%	-26.2%	102.7%
2019 Daily Average	45,890	40,101	37,946	43,540	47,046	34,249	27,664
% v 2019 Change	-80.1%	-48.9%	-64.8%	-58.2%	-65.9%	-56.8%	-19.3%

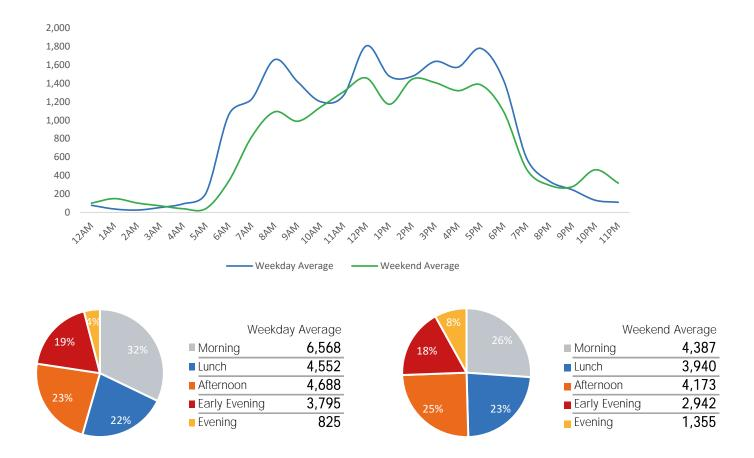




October Daily Average	Monday 12,240	Tuesday 26,775	Wednesday 18,983	Thursday 13,950	Friday 15,759	Saturday 12,512	Sunday 8,884
September Daily Average	12,171	24,264	20,711	17,126	14,378	11,048	7,227
MoM% Change	0.6%	10.3%	-8.3%	-18.5%	9.6%	13.3%	22.9%
2021 Daily Average	7,484	8,678	12,381	10,285	12,067	7,354	5,412
% v 2021 Change	63.5%	208.6%	53.3%	35.6%	30.6%	70.1%	64.2%
2019 Daily Average	30,098	30,796	30,289	33,061	31,393	15,700	11,162
% v 2019 Change	-59.3%	-13.1%	-37.3%	-57.8%	-49.8%	-20.3%	-20.4%

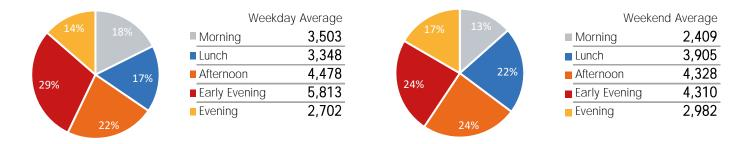


October Daily Average	Monday 20,992	Tuesday 19,711	Wednesday 15,134	Thursday 22,796	Friday 25,991	Saturday 16,995	Sunday 17,611
September Daily Average	25,691	17,864	15,808	20,491	23,438	15,005	14,325
MoM% Change	-18.3%	10.3%	-4.3%	11.2%	10.9%	13.3%	22.9%
2021 Daily Average	16,569	9,856	13,147	16,790	15,732	10,611	8,680
% v 2021 Change	26.7%	100.0%	15.1%	35.8%	65.2%	60.2%	102.9%
2019 Daily Average	36,598	39,657	39,448	42,716	40,735	19,051	14,781
% v 2019 Change	-42.6%	-50.3%	-61.6%	-46.6%	-36.2%	-10.8%	19.2%



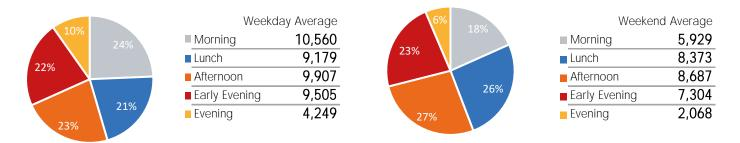
	Monday	Tuesday	Wednesday	Thursday	Friday	Saturday	Sunday
October Daily Average	19,490	20,075	21,464	20,689	20,011	20,788	16,966
September Daily Average	17,042	19,463	22,198	21,941	19,397	18,079	14,650
MoM% Change	14.4%	3.1%	-3.3%	-5.7%	3.2%	15.0%	15.8%
2021 Daily Average	12,002	13,753	14,514	15,677	14,750	13,725	11,188
% v 2021 Change	62.4%	46.0%	47.9%	32.0%	35.7%	51.5%	51.7%



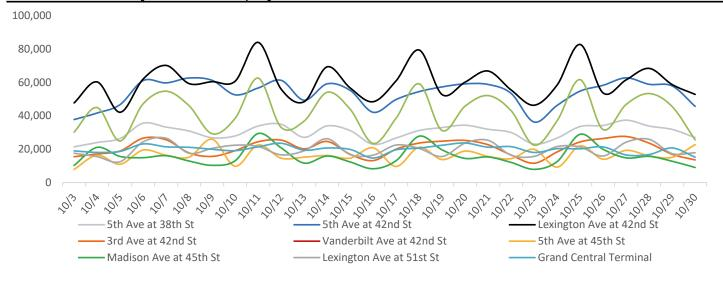


	Monday	Tuesday	Wednesday	Thursday	Friday	Saturday	Sunday
October Daily Average	36,058	57,051	30,198	44,123	53,529	44,610	25,158
September Daily Average	44,157	51,706	31,534	41,809	48,265	39,404	20,466
MoM% Change	-18.3%	10.3%	-4.2%	5.5%	10.9%	13.2%	22.9%
2021 Daily Average	28,477	28,568	26,236	34,272	32,290	21,718	12,375
% v 2021 Change	26.6%	99.7%	15.1%	28.7%	65.8%	105.4%	103.3%





Pedestrian Counts by Location Group by Date



Pedestrian Counts by Location Group by Date

Sth Awa at Sth Awa at Sth Awa at Sth Awa at Awah awah Sth Awah awah awah Sth Awah awah awah awah Sth Awah awah awah awah awah awah awah awa		5th Ave at	5th Ave at	Lexington Ave	3rd Ave at	Vanderbilt Ave	5th Ave at N	Jadison ∆ve L	evinaton Ave	
10/04/2022 23,961 41,624 60,264 17,120 28,299 16,388 21,077 15,510 10/05/2022 26,386 46,680 42,102 18,905 32,691 10,987 15,635 12,466 10/06/2022 35,546 61,052 61,945 26,567 40,737 19,450 14,910 24,352 10/07/2022 33,219 59,675 70,126 25,632 41,444 16,375 16,101 26,551 10/08/2022 30,864 62,604 59,251 17,731 41,547 15,229 12,886 17,508 10/09/2022 26,839 61,204 60,399 15,655 36,736 25,955 10,319 20,471 10/10/2022 27,902 52,537 60,663 19,100 34,024 9,782 13,046 22,371 10/11/2022 33,837 56,603 83,934 24,415 37,221 22,490 29,353 21,611 10/13/2022 34,904 61,211 55,981 25,422										
10/05/2022 26,386 46,680 42,102 18,905 32,691 10,987 15,635 12,466 10/06/2022 35,546 61,052 61,945 26,567 40,737 19,450 14,910 24,352 10/07/2022 33,219 59,675 70,126 25,632 41,444 16,375 16,101 26,551 10/08/2022 30,864 62,604 59,251 17,731 41,547 15,229 12,886 17,508 10/09/2022 26,839 61,204 60,399 15,655 36,736 25,955 10,319 20,471 10/10/2022 27,902 52,537 60,663 19,100 34,024 9,782 13,046 22,371 10/11/2022 33,937 56,603 83,934 24,415 37,221 22,490 29,353 21,611 10/13/2022 27,086 49,273 48,385 20,164 33,078 15,190 11,642 19,025 10/14/2022 31,125 55,218 56,672 16,969	10/03/2022	21,376	37,709	47,683	15,477	27,559	7,892	10,253	17,584	
10/06/2022 35,546 61,052 61,945 26,567 40,737 19,450 14,910 24,352 10/07/2022 33,219 59,675 70,126 25,632 41,444 16,375 16,101 26,551 10/08/2022 30,864 62,604 59,251 17,731 41,547 15,229 12,886 17,508 10/09/2022 26,839 61,204 60,399 15,655 36,736 25,955 10,319 20,471 10/10/2022 27,902 52,537 60,663 19,100 34,024 9,782 13,046 22,371 10/11/2022 33,837 56,603 38,934 24,415 37,221 22,490 29,353 21,611 10/13/2022 27,086 49,273 48,385 20,164 33,078 15,190 11,642 19,025 10/14/2022 33,932 59,112 69,279 24,610 38,564 16,180 15,906 26,234 10/15/2022 31,125 55,218 56,672 16,969	10/04/2022	23,961	41,624	60,264	17,120	28,299	16,388	21,077	15,510	
10/07/2022 33,219 59,675 70,126 25,632 41,444 16,375 16,101 26,551 10/08/2022 30,864 62,604 59,251 17,731 41,547 15,229 12,886 17,508 10/09/2022 26,839 61,204 60,399 15,655 36,736 25,955 10,319 20,471 10/10/2022 27,902 52,537 60,663 19,100 34,024 9,782 13,046 22,371 10/11/2022 33,837 56,603 83,934 24,415 37,221 22,490 29,353 21,611 10/12/2022 34,904 61,211 55,981 25,422 41,483 14,616 20,796 16,580 10/13/2022 33,932 59,112 69,279 24,610 38,564 16,180 15,906 26,234 10/14/2022 31,125 55,218 56,672 16,969 34,644 14,598 12,332 16,747 10/16/2022 22,878 42,072 48,405 13,155	10/05/2022	26,386	46,680	42,102	18,905	32,691	10,987	15,635	12,466	
10/08/2022 30.864 62,604 59,251 17,731 41,547 15,229 12,886 17,508 10/09/2022 26,839 61,204 60,399 15,655 36,736 25,955 10,319 20,471 10/10/2022 27,902 52,537 60,663 19,100 34,024 9,782 13,046 22,371 10/11/2022 33,837 56,603 83,934 24,415 37,221 22,490 29,353 21,611 10/13/2022 37,086 49,273 48,385 20,164 33,078 15,190 11,642 19,025 10/14/2022 33,932 59,112 69,279 24,610 38,564 16,180 15,906 26,234 10/15/2022 31,125 55,218 56,672 16,969 34,644 14,598 12,332 16,747 10/16/2022 22,878 42,072 48,405 13,155 31,616 20,797 8,273 16,408 10/17/2022 31,188 54,456 79,378 23,633	10/06/2022	35,546	61,052	61,945	26,567	40,737	19,450	14,910	24,352	
10/09/2022 26,839 61,204 60,399 15,655 36,736 25,955 10,319 20,471 10/10/2022 27,902 52,537 60,663 19,100 34,024 9,782 13,046 22,371 10/11/2022 33,837 56,603 83,934 24,415 37,221 22,490 29,353 21,611 10/12/2022 34,904 61,211 55,981 25,422 41,483 14,616 20,796 16,580 10/13/2022 27,086 49,273 48,385 20,164 33,078 15,190 11,642 19,025 10/14/2022 33,932 59,112 69,279 24,610 38,564 16,180 15,906 26,234 10/15/2022 31,125 55,218 56,672 16,969 34,644 14,598 12,332 16,747 10/16/2022 28,683 49,729 60,927 19,987 33,720 9,654 13,098 22,470 10/18/2022 31,186 54,456 79,378 23,633	10/07/2022	33,219	59,675	70,126	25,632	41,444	16,375	16,101	26,551	
10/10/2022 27,902 52,537 60,663 19,100 34,024 9,782 13,046 22,371 10/11/2022 33,837 56,603 83,934 24,415 37,221 22,490 29,353 21,611 10/12/2022 34,904 61,211 55,981 25,422 41,483 14,616 20,796 16,580 10/13/2022 27,086 49,273 48,385 20,164 33,078 15,190 11,642 19,025 10/14/2022 33,932 59,112 69,279 24,610 38,564 16,180 15,906 26,234 10/15/2022 31,125 55,218 56,672 16,969 34,644 14,598 12,332 16,747 10/16/2022 22,878 42,072 48,405 13,155 31,616 20,797 8,273 16,408 10/18/2022 31,188 54,456 79,378 23,633 35,309 21,125 27,760 20,432 10/19/2022 34,326 59,108 60,130 25,236	10/08/2022	30,864	62,604	59,251	17,731	41,547	15,229	12,886	17,508	
10/11/2022 33,837 56,603 83,934 24,415 37,221 22,490 29,353 21,611 10/12/2022 34,904 61,211 55,981 25,422 41,483 14,616 20,796 16,580 10/13/2022 27,086 49,273 48,385 20,164 33,078 15,190 11,642 19,025 10/14/2022 33,932 59,112 69,279 24,610 38,564 16,180 15,906 26,234 10/15/2022 31,125 55,218 56,672 16,969 34,644 14,598 12,332 16,747 10/16/2022 22,878 42,072 48,405 13,155 31,616 20,797 8,273 16,408 10/17/2022 26,683 49,729 60,927 19,987 33,720 9,654 13,098 22,470 10/18/2022 31,188 54,456 79,378 23,633 35,309 21,125 27,760 20,432 10/19/2022 32,919 57,271 52,668 24,773	10/09/2022	26,839	61,204	60,399	15,655	36,736	25,955	10,319	20,471	
10/12/2022 34,904 61,211 55,981 25,422 41,483 14,616 20,796 16,580 10/13/2022 27,086 49,273 48,385 20,164 33,078 15,190 11,642 19,025 10/14/2022 33,932 59,112 69,279 24,610 38,564 16,180 15,906 26,234 10/15/2022 31,125 55,218 56,672 16,969 34,644 14,598 12,332 16,747 10/16/2022 22,878 42,072 48,405 13,155 31,616 20,797 8,273 16,408 10/17/2022 26,683 49,729 60,927 19,987 33,720 9,654 13,098 22,470 10/18/2022 31,188 54,456 79,378 23,633 35,309 21,125 27,760 20,432 10/19/2022 32,919 57,271 52,668 24,773 37,634 13,755 19,569 15,599 10/20/2022 34,326 59,108 60,130 25,236	10/10/2022	27,902	52,537	60,663	19,100	34,024	9,782	13,046	22,371	
10/13/2022 27,086 49,273 48,385 20,164 33,078 15,190 11,642 19,025 10/14/2022 33,932 59,112 69,279 24,610 38,564 16,180 15,906 26,234 10/15/2022 31,125 55,218 56,672 16,969 34,644 14,598 12,332 16,747 10/16/2022 22,878 42,072 48,405 13,155 31,616 20,797 8,273 16,408 10/17/2022 26,683 49,729 60,927 19,987 33,720 9,654 13,098 22,470 10/18/2022 31,188 54,456 79,378 23,633 35,309 21,125 27,760 20,432 10/19/2022 32,919 57,271 52,668 24,773 37,634 13,755 19,569 15,599 10/20/2022 34,326 59,108 60,130 25,236 39,788 18,870 14,462 23,636 10/21/2022 31,905 58,737 66,776 22,635	10/11/2022	33,837	56,603	83,934	24,415	37,221	22,490	29,353	21,611	
10/14/2022 33,932 59,112 69,279 24,610 38,564 16,180 15,906 26,234 10/15/2022 31,125 55,218 56,672 16,969 34,644 14,598 12,332 16,747 10/16/2022 22,878 42,072 48,405 13,155 31,616 20,797 8,273 16,408 10/17/2022 26,683 49,729 60,927 19,987 33,720 9,654 13,098 22,470 10/18/2022 31,188 54,456 79,378 23,633 35,309 21,125 27,760 20,432 10/19/2022 32,919 57,271 52,668 24,773 37,634 13,755 19,569 15,599 10/20/2022 34,326 59,108 60,130 25,236 39,788 18,870 14,462 23,636 10/21/2022 31,905 58,737 66,776 22,635 38,739 15,625 15,335 25,291 10/23/2022 29,950 53,383 55,428 16,497	10/12/2022	34,904	61,211	55,981	25,422	41,483	14,616	20,796	16,580	
10/15/2022 31,125 55,218 56,672 16,969 34,644 14,598 12,332 16,747 10/16/2022 22,878 42,072 48,405 13,155 31,616 20,797 8,273 16,408 10/16/2022 26,683 49,729 60,927 19,987 33,720 9,654 13,098 22,470 10/18/2022 31,188 54,456 79,378 23,633 35,309 21,125 27,760 20,432 10/19/2022 32,919 57,271 52,668 24,773 37,634 13,755 19,569 15,599 10/20/2022 34,326 59,108 60,130 25,236 39,788 18,870 14,462 23,636 10/21/2022 31,905 58,737 66,776 22,635 38,739 15,625 15,335 25,291 10/22/2022 29,950 53,383 55,428 16,497 39,797 14,290 12,061 16,380 10/23/2022 23,061 36,250 46,297 11,587	10/13/2022	27,086	49,273	48,385	20,164	33,078	15,190	11,642	19,025	
10/16/2022 22,878 42,072 48,405 13,155 31,616 20,797 8,273 16,408 10/17/2022 26,683 49,729 60,927 19,987 33,720 9,654 13,098 22,470 10/18/2022 31,188 54,456 79,378 23,633 35,309 21,125 27,760 20,432 10/19/2022 32,919 57,271 52,668 24,773 37,634 13,755 19,569 15,599 10/20/2022 34,326 59,108 60,130 25,236 39,788 18,870 14,462 23,636 10/21/2022 31,905 58,737 66,776 22,635 38,739 15,625 15,335 25,291 10/22/2022 29,950 53,383 55,428 16,497 39,797 14,290 12,061 16,380 10/23/2022 23,061 36,250 46,297 11,587 31,216 19,894 7,914 15,684 10/24/2022 26,667 46,199 58,400 18,332	10/14/2022	33,932	59,112	69,279	24,610	38,564	16,180	15,906	26,234	
10/17/2022 26,683 49,729 60,927 19,987 33,720 9,654 13,098 22,470 10/18/2022 31,188 54,456 79,378 23,633 35,309 21,125 27,760 20,432 10/19/2022 32,919 57,271 52,668 24,773 37,634 13,755 19,569 15,599 10/20/2022 34,326 59,108 60,130 25,236 39,788 18,870 14,462 23,636 10/21/2022 31,905 58,737 66,776 22,635 38,739 15,625 15,335 25,291 10/22/2022 29,950 53,383 55,428 16,497 39,797 14,290 12,061 16,380 10/23/2022 23,061 36,250 46,297 11,587 31,216 19,894 7,914 15,684 10/24/2022 26,667 46,199 58,400 18,332 33,224 9,257 12,562 21,542 10/25/2022 33,547 54,741 82,682 24,325	10/15/2022	31,125	55,218	56,672	16,969	34,644	14,598	12,332	16,747	
10/18/2022 31,188 54,456 79,378 23,633 35,309 21,125 27,760 20,432 10/19/2022 32,919 57,271 52,668 24,773 37,634 13,755 19,569 15,599 10/20/2022 34,326 59,108 60,130 25,236 39,788 18,870 14,462 23,636 10/21/2022 31,905 58,737 66,776 22,635 38,739 15,625 15,335 25,291 10/22/2022 29,950 53,383 55,428 16,497 39,797 14,290 12,061 16,380 10/23/2022 23,061 36,250 46,297 11,587 31,216 19,894 7,914 15,684 10/24/2022 26,667 46,199 58,400 18,332 33,224 9,257 12,562 21,542 10/25/2022 33,547 54,741 82,682 24,325 35,088 21,999 28,909 21,289 10/26/2022 34,164 58,239 53,656 26,378	10/16/2022	22,878	42,072	48,405	13,155	31,616	20,797	8,273	16,408	
10/19/2022 32,919 57,271 52,668 24,773 37,634 13,755 19,569 15,599 10/20/2022 34,326 59,108 60,130 25,236 39,788 18,870 14,462 23,636 10/21/2022 31,905 58,737 66,776 22,635 38,739 15,625 15,335 25,291 10/22/2022 29,950 53,383 55,428 16,497 39,797 14,290 12,061 16,380 10/23/2022 23,061 36,250 46,297 11,587 31,216 19,894 7,914 15,684 10/24/2022 26,667 46,199 58,400 18,332 33,224 9,257 12,562 21,542 10/25/2022 33,547 54,741 82,682 24,325 35,088 21,999 28,909 21,289 10/26/2022 34,164 58,239 53,656 26,378 34,046 14,006 19,931 15,891 10/28/2022 37,367 62,691 61,487 27,588	10/17/2022	26,683	49,729	60,927	19,987	33,720	9,654	13,098	22,470	
10/20/2022 34,326 59,108 60,130 25,236 39,788 18,870 14,462 23,636 10/21/2022 31,905 58,737 66,776 22,635 38,739 15,625 15,335 25,291 10/22/2022 29,950 53,383 55,428 16,497 39,797 14,290 12,061 16,380 10/23/2022 23,061 36,250 46,297 11,587 31,216 19,894 7,914 15,684 10/24/2022 26,667 46,199 58,400 18,332 33,224 9,257 12,562 21,542 10/25/2022 33,547 54,741 82,682 24,325 35,088 21,999 28,909 21,289 10/26/2022 34,164 58,239 53,656 26,378 34,046 14,006 19,931 15,891 10/28/2022 37,367 62,691 61,487 27,588 32,186 19,297 14,785 24,169 10/29/2022 31,820 57,851 58,680 16,935	10/18/2022	31,188	54,456	79,378	23,633	35,309	21,125	27,760	20,432	
10/21/2022 31,905 58,737 66,776 22,635 38,739 15,625 15,335 25,291 10/22/2022 29,950 53,383 55,428 16,497 39,797 14,290 12,061 16,380 10/23/2022 23,061 36,250 46,297 11,587 31,216 19,894 7,914 15,684 10/24/2022 26,667 46,199 58,400 18,332 33,224 9,257 12,562 21,542 10/25/2022 33,547 54,741 82,682 24,325 35,088 21,999 28,909 21,289 10/26/2022 34,164 58,239 53,656 26,378 34,046 14,006 19,931 15,891 10/27/2022 37,367 62,691 61,487 27,588 32,186 19,297 14,785 24,169 10/28/2022 33,831 58,829 68,359 23,613 32,206 15,994 15,693 25,889 10/29/2022 31,820 57,851 58,680 16,935 39,908 15,126 12,767 17,346	10/19/2022	32,919	57,271	52,668	24,773	37,634	13,755	19,569	15,599	
10/22/2022 29,950 53,383 55,428 16,497 39,797 14,290 12,061 16,380 10/23/2022 23,061 36,250 46,297 11,587 31,216 19,894 7,914 15,684 10/24/2022 26,667 46,199 58,400 18,332 33,224 9,257 12,562 21,542 10/25/2022 33,547 54,741 82,682 24,325 35,088 21,999 28,909 21,289 10/26/2022 34,164 58,239 53,656 26,378 34,046 14,006 19,931 15,891 10/27/2022 37,367 62,691 61,487 27,588 32,186 19,297 14,785 24,169 10/28/2022 33,831 58,829 68,359 23,613 32,206 15,994 15,693 25,889 10/29/2022 31,820 57,851 58,680 16,935 39,908 15,126 12,767 17,346	10/20/2022	34,326	59,108	60,130	25,236	39,788	18,870	14,462	23,636	
10/23/2022 23,061 36,250 46,297 11,587 31,216 19,894 7,914 15,684 10/24/2022 26,667 46,199 58,400 18,332 33,224 9,257 12,562 21,542 10/25/2022 33,547 54,741 82,682 24,325 35,088 21,999 28,909 21,289 10/26/2022 34,164 58,239 53,656 26,378 34,046 14,006 19,931 15,891 10/27/2022 37,367 62,691 61,487 27,588 32,186 19,297 14,785 24,169 10/28/2022 33,831 58,829 68,359 23,613 32,206 15,994 15,693 25,889 10/29/2022 31,820 57,851 58,680 16,935 39,908 15,126 12,767 17,346	10/21/2022	31,905	58,737	66,776	22,635	38,739	15,625	15,335	25,291	
10/24/2022 26,667 46,199 58,400 18,332 33,224 9,257 12,562 21,542 10/25/2022 33,547 54,741 82,682 24,325 35,088 21,999 28,909 21,289 10/26/2022 34,164 58,239 53,656 26,378 34,046 14,006 19,931 15,891 10/27/2022 37,367 62,691 61,487 27,588 32,186 19,297 14,785 24,169 10/28/2022 33,831 58,829 68,359 23,613 32,206 15,994 15,693 25,889 10/29/2022 31,820 57,851 58,680 16,935 39,908 15,126 12,767 17,346	10/22/2022	29,950	53,383	55,428	16,497	39,797	14,290	12,061	16,380	
10/25/2022 33,547 54,741 82,682 24,325 35,088 21,999 28,909 21,289 10/26/2022 34,164 58,239 53,656 26,378 34,046 14,006 19,931 15,891 10/27/2022 37,367 62,691 61,487 27,588 32,186 19,297 14,785 24,169 10/28/2022 33,831 58,829 68,359 23,613 32,206 15,994 15,693 25,889 10/29/2022 31,820 57,851 58,680 16,935 39,908 15,126 12,767 17,346	10/23/2022	23,061	36,250	46,297	11,587	31,216	19,894	7,914	15,684	
10/26/2022 34,164 58,239 53,656 26,378 34,046 14,006 19,931 15,891 10/27/2022 37,367 62,691 61,487 27,588 32,186 19,297 14,785 24,169 10/28/2022 33,831 58,829 68,359 23,613 32,206 15,994 15,693 25,889 10/29/2022 31,820 57,851 58,680 16,935 39,908 15,126 12,767 17,346	10/24/2022	26,667	46,199	58,400	18,332	33,224	9,257	12,562	21,542	
10/27/2022 37,367 62,691 61,487 27,588 32,186 19,297 14,785 24,169 10/28/2022 33,831 58,829 68,359 23,613 32,206 15,994 15,693 25,889 10/29/2022 31,820 57,851 58,680 16,935 39,908 15,126 12,767 17,346	10/25/2022	33,547	54,741	82,682	24,325	35,088	21,999	28,909	21,289	
10/28/2022 33,831 58,829 68,359 23,613 32,206 15,994 15,693 25,889 10/29/2022 31,820 57,851 58,680 16,935 39,908 15,126 12,767 17,346	10/26/2022	34,164	58,239	53,656	26,378	34,046	14,006	19,931	15,891	
10/29/2022 31,820 57,851 58,680 16,935 39,908 15,126 12,767 17,346	10/27/2022	37,367	62,691	61,487	27,588	32,186	19,297	14,785	24,169	
0/ 000 45 /07 50 700 40 540 00 /05 00 004 47 004	10/28/2022	33,831	58,829	68,359	23,613	32,206	15,994	15,693	25,889	
10/30/2022 26,933 45,637 52,793 13,543 28,694 22,685 9,031 17,881	10/29/2022	31,820	57,851	58,680	16,935	39,908	15,126	12,767	17,346	
	10/30/2022	26,933	45,637	52,793	13,543	28,694	22,685	9,031	17,881	

Pedestrian Counts by Location Group by Date cont.

	Grand	Pershing	
	Central	Square Plaza	
	Terminal	West	
10/03/2022	18,961	30,213	
10/04/2022	18,057	44,905	
10/05/2022	18,660	24,876	
10/06/2022	23,138	47,134	
10/07/2022	21,402	54,690	
10/08/2022	21,111	45,962	
10/09/2022	19,938	29,246	
10/10/2022	19,097	38,429	
10/11/2022	21,401	62,542	
10/12/2022	23,521	33,083	
10/13/2022	19,408	36,817	
10/14/2022	20,693	54,030	
10/15/2022	19,841	43,963	
10/16/2022	14,696	23,433	
10/17/2022	19,618	38,597	
10/18/2022	20,645	59,147	
10/19/2022	22,339	31,126	
10/20/2022	23,679	45,755	
10/21/2022	21,168	52,080	
10/22/2022	21,492	42,998	
10/23/2022	18,029	22,406	
10/24/2022	20,285	36,992	
10/25/2022	20,198	61,608	
10/26/2022	21,337	31,707	
10/27/2022	16,532	46,785	
10/28/2022	16,779	53,314	
10/29/2022	20,708	45,517	
	15,201	25,546	