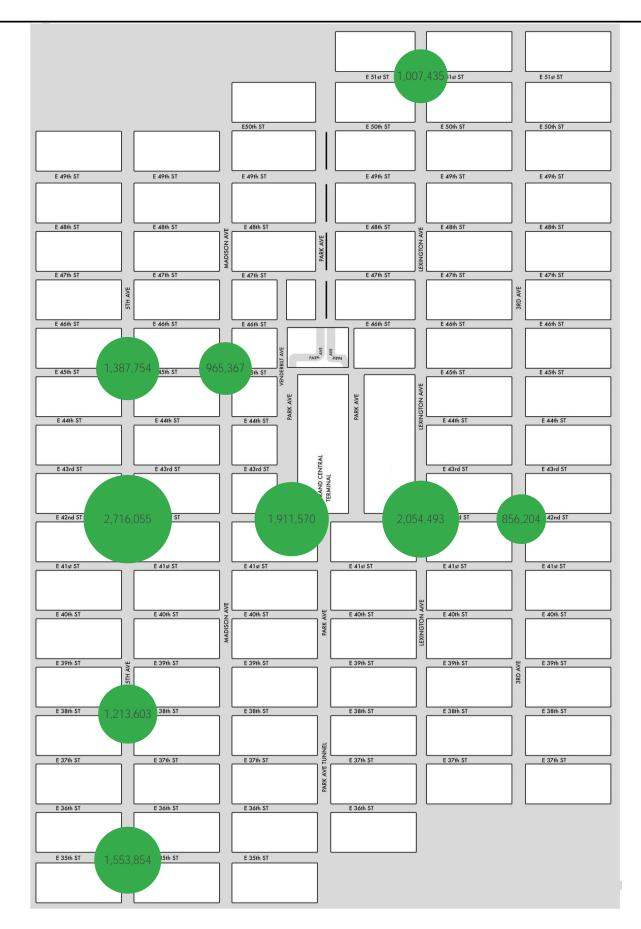


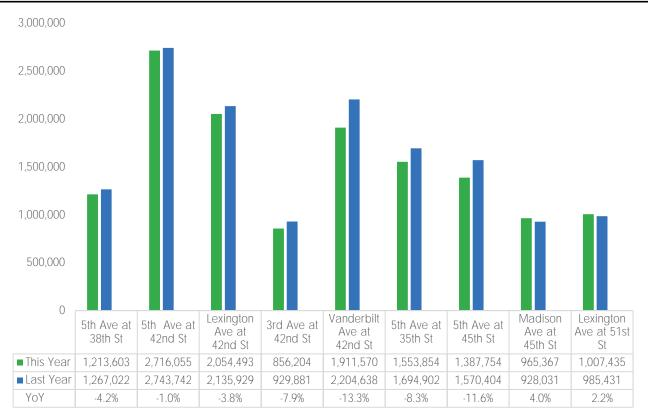
December 2019. 25 Nov 2019 - 29 Dec 2019 Pedestrian Report Grand Central Partnership



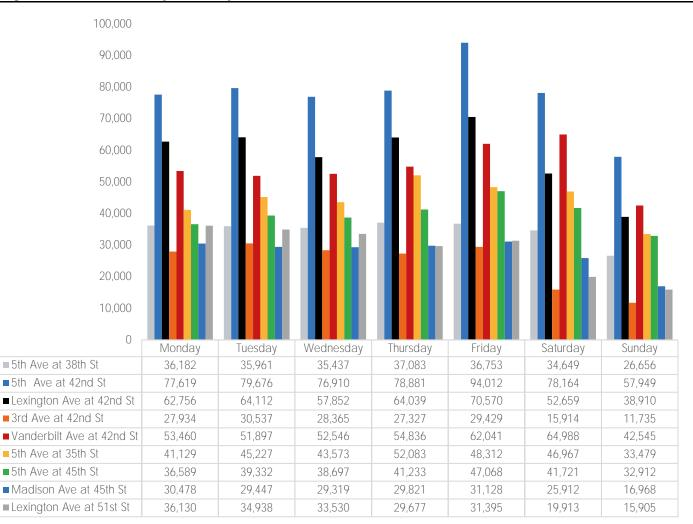
SPRINGBOARD.

Мар

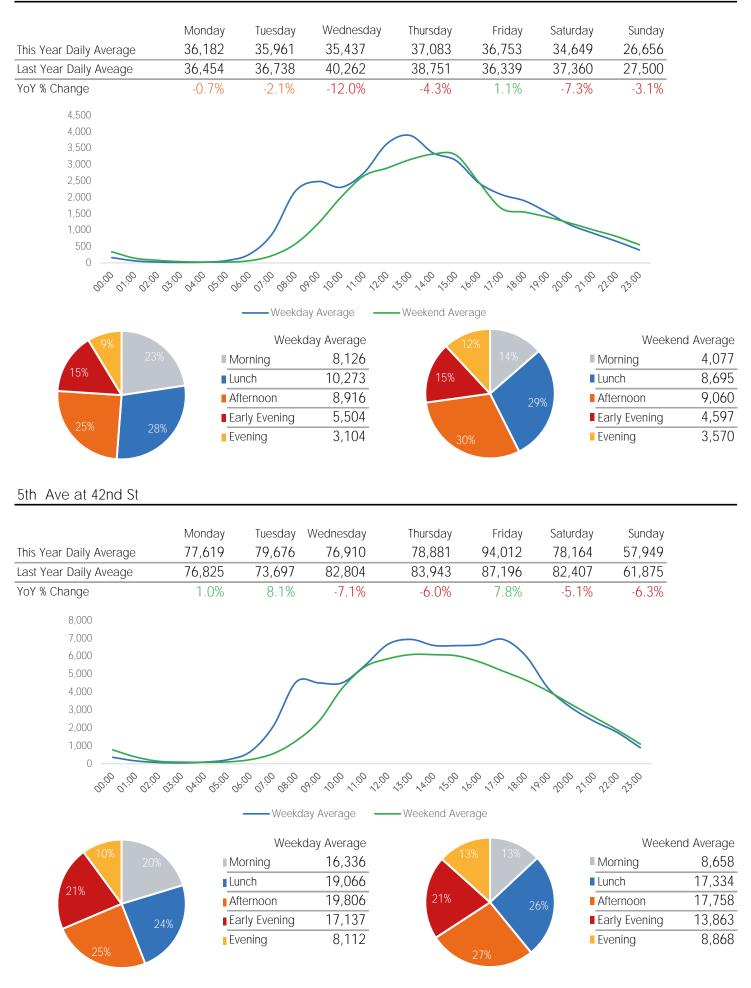
Total Pedestrian Counts



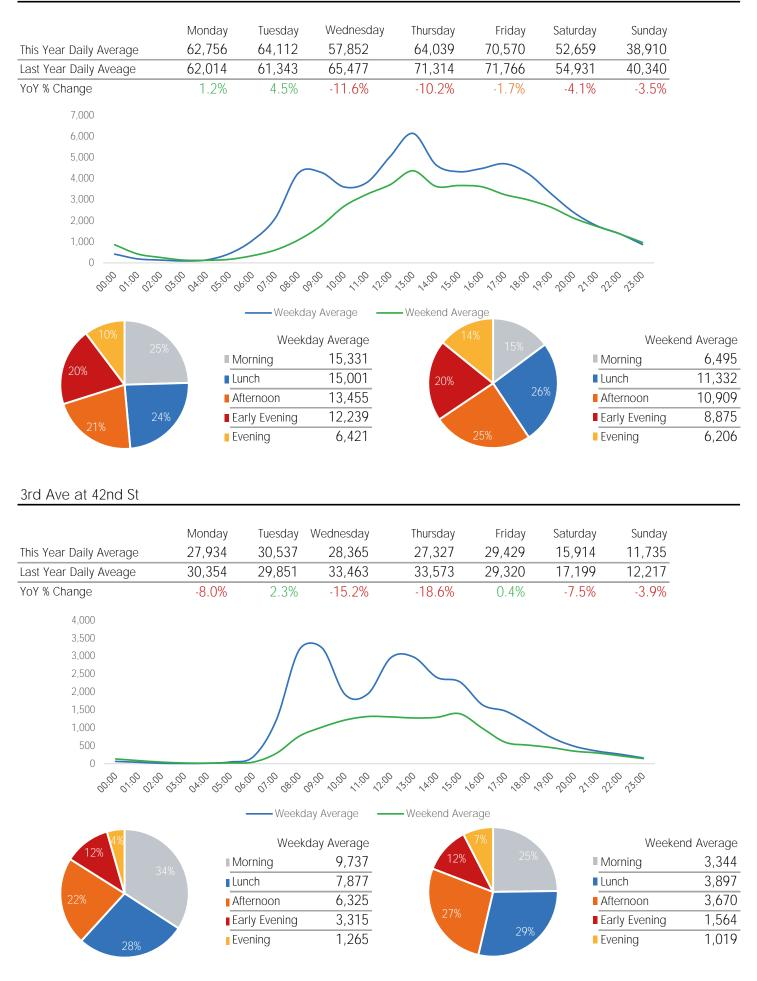
Average Pedestrian Counts by Weekday



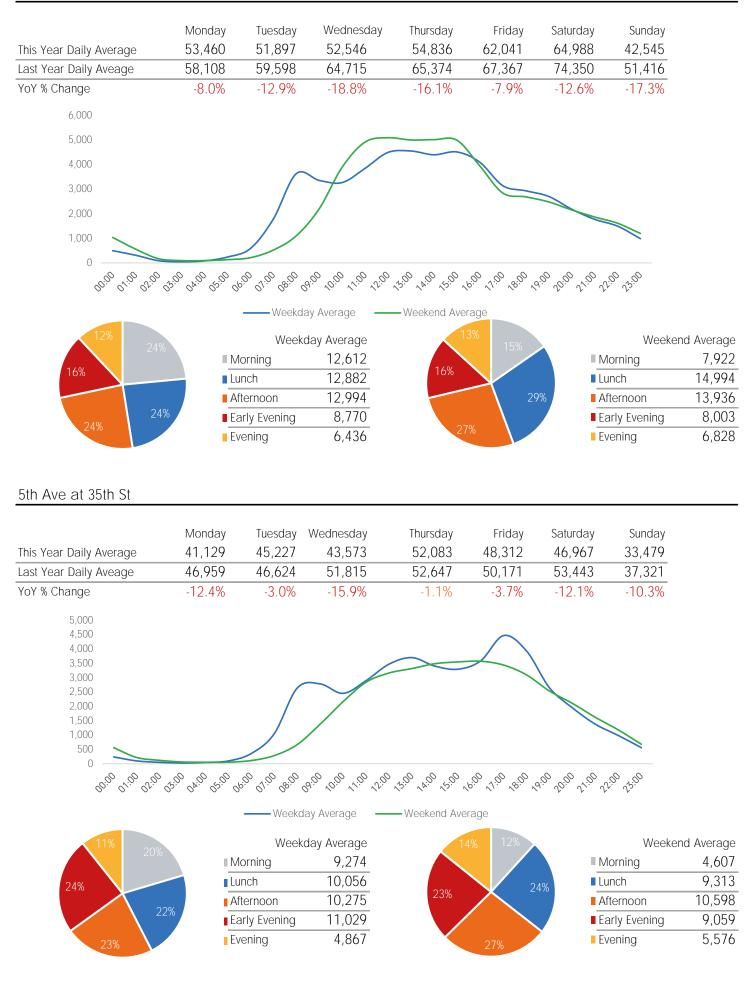
5th Ave at 38th St



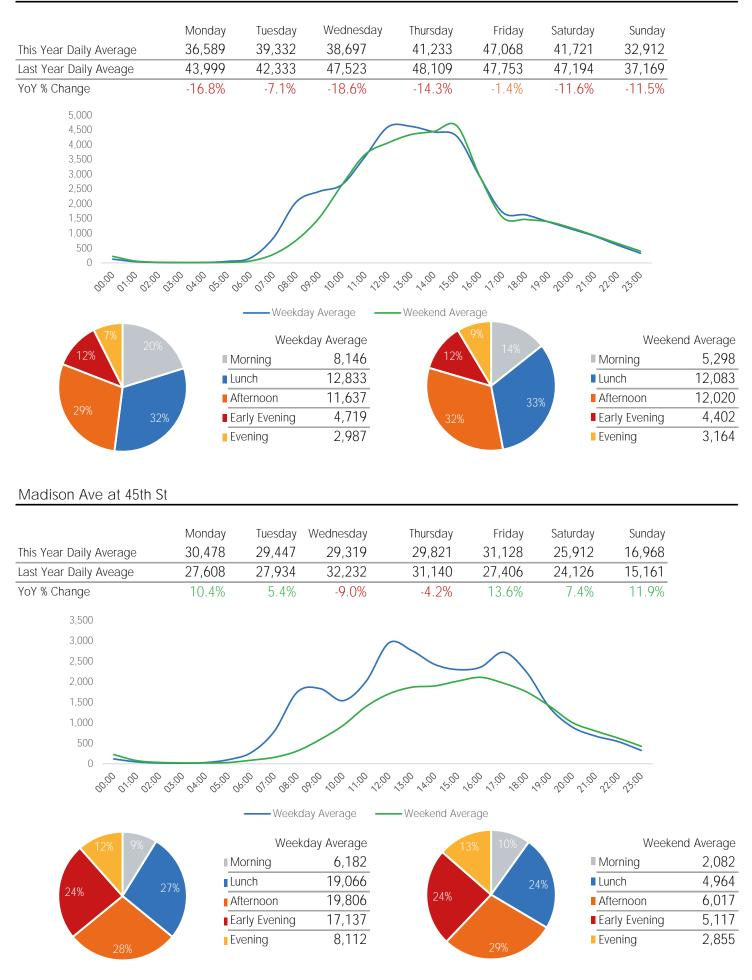
Lexington Ave at 42nd St



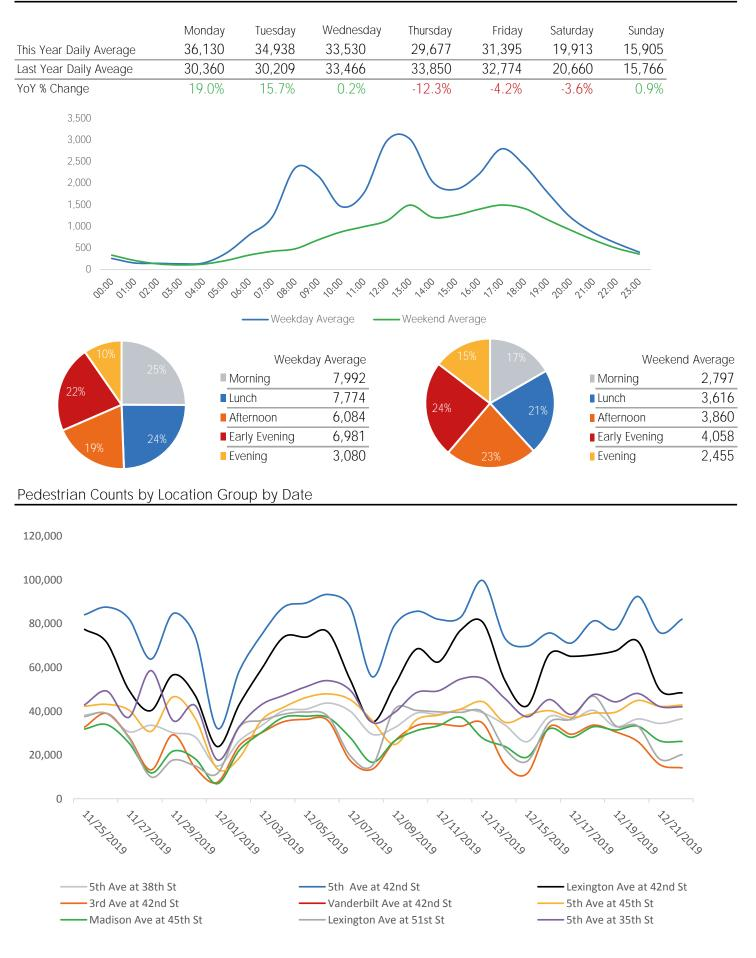
Vanderbilt Ave at 42nd St



5th Ave at 45th St



Lexington Ave at 51st St



Pedestrian Counts by Location Group by Date

	5th Ave at 38th St	5th Ave at 42nd St	Lexington Ave at 42nd St	3rd Ave at 42nd St	Vanderbilt Ave at 42nd St	5th Ave at 45th St	Madison Ave at 45th St	Lexington Ave at 51st St	5th Ave at 35th St
11/25/2019	38,237	84,057	77,365	32,750	56,459	42,230	31,838	37,522	42,924
11/26/2019	38,954	87,539	71,384	39,002	59,532	43,117	33,841	38,947	49,194
11/27/2019	30,586	82,299	49,735	28,282	55,747	40,539	25,521	27,783	37,213
11/28/2019	33,571	63,785	40,274	13,161	44,728	30,775	11,811	9,971	58,550
11/29/2019	30,123	84,625	56,570	29,218	52,738	46,526	21,740	17,670	35,689
11/30/2019	28,204	74,097	47,124	14,181	59,036	36,693	18,246	14,998	42,554
12/01/2019	14,921	32,120	23,818	7,540	29,051	13,670	6,850	11,527	17,734
12/02/2019	26,531	58,554	43,243	24,326	39,202	18,799	22,250	32,760	33,132
12/03/2019	33,422	74,917	59,307	30,161	51,834	35,875	30,317	35,756	43,007
12/04/2019	40,249	87,538	73,878	35,198	56,344	41,804	37,233	38,615	47,206
12/05/2019	40,890	89,456	73,825	36,247	61,521	46,211	37,693	39,608	51,143
12/06/2019	43,724	93,338	76,134	35,658	68,321	47,878	37,136	37,640	53,953
12/07/2019	39,989	87,751	54,433	17,528	70,103	45,285	27,986	19,688	49,621
12/08/2019	29,453	55,729	35,096	13,492	49,233	35,721	16,639	15,150	34,883
12/09/2019	32,430	79,116	51,592	26,228	44,147	24,756	26,330	40,772	39,365
12/10/2019	39,126	85,646	68,365	33,428	47,589	36,116	31,092	40,359	48,482
12/11/2019	38,517	81,976	62,518	34,146	57,341	38,203	33,405	39,683	49,335
12/12/2019	40,731	82,989	77,050	33,145	62,114	40,998	37,211	39,467	54,675
12/13/2019	39,227	99,674	80,549	34,421	63,435	44,324	27,602	39,555	54,919
12/14/2019	33,643	73,266	53,978	15,596	59,698	34,907	23,865	22,758	45,744
12/15/2019	26,056	69,694	42,409	11,514	54,163	38,209	19,004	17,136	37,431
12/16/2019	37,598	75,732	66,023	32,821	54,857	40,248	31,985	34,879	45,321
12/17/2019	36,067	71,152	65,069	29,443	45,576	37,119	28,044	36,548	38,510
12/18/2019	40,394	81,234	65,785	33,620	51,829	39,138	32,893	46,848	47,611
12/19/2019	32,919	77,517	67,585	30,545	54,735	39,558	31,381	33,355	44,264
12/20/2019	36,453	92,425	71,924	26,120	63,071	44,907	33,133	33,205	48,089
12/21/2019	34,408	75,889	49,682	15,549	65,778	42,214	26,444	18,100	42,107
12/22/2019	36,560	82,040	48,347	14,094	35,392	42,849	26,180	20,160	42,004
12/23/2019	46,113	90,634	75,556	23,547	72,637	56,914	39,989	34,717	44,905
12/24/2019	32,238	79,128	56,436	20,649	54,952	44,431	23,941	23,078	46,944
12/25/2019	27,439	51,504	37,343	10,578	41,470	33,801	17,541	14,721	36,498
12/26/2019	37,302	80,656	61,463	23,536	51,082	48,622	31,011	25,982	51,785
12/27/2019	34,238	100,000	67,673	21,728	62,642	51,703	36,030	28,906	48,908
12/28/2019	36,999	79,816	58,080	16,715	70,327	49,505	33,017	24,019	54,810
12/29/2019	26,291	50,162	44,880	12,037	44,886	34,109	16,168	15,552	35,344