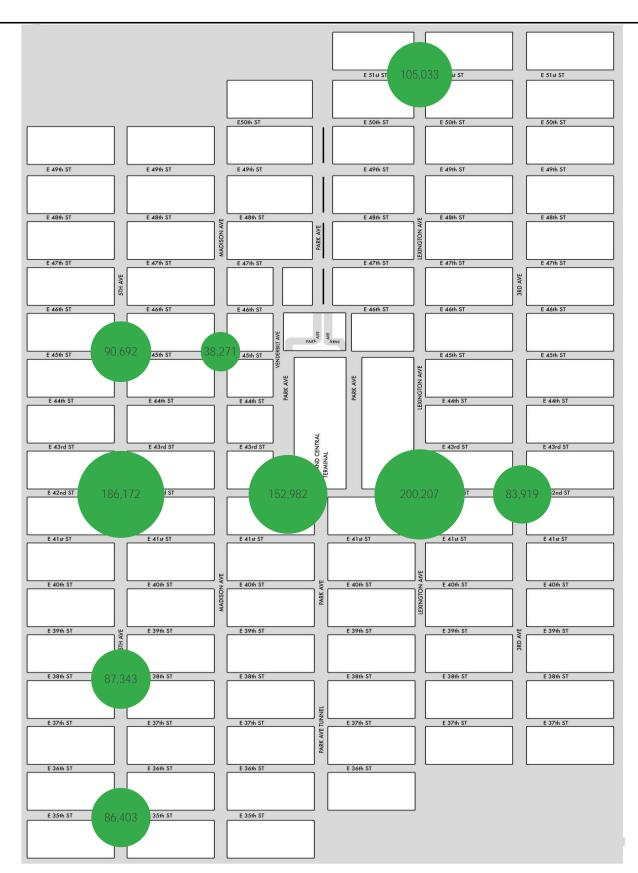
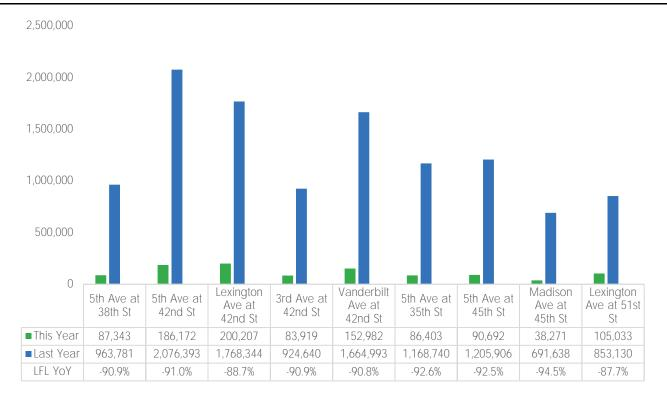
April 2020. 06 Apr 2020 - 03 May 2020 Pedestrian Report

Grand Central Partnership

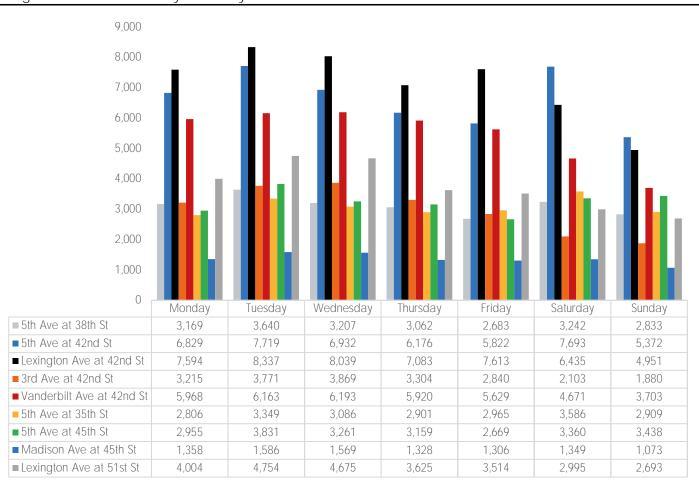
Мар



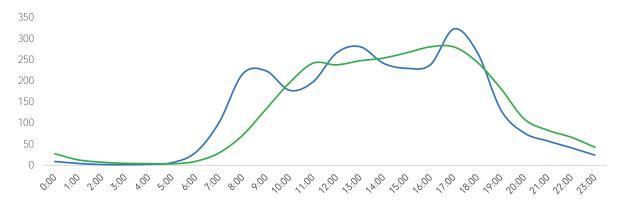
SPRINGBOARD.

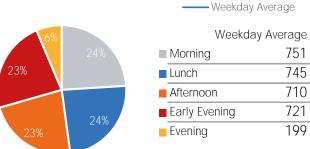


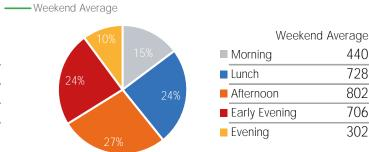
Average Pedestrian Counts by Weekday



	Monday	Tuesday	Wednesday	Thursday	Friday	Saturday	Sunday
This Year Daily Average	3,169	3,640	3,207	3,062	2,683	3,242	2,833
Last Year Daily Aveage	36,138	39,157	38,893	40,685	37,066	27,741	21,266
YoY % Change	-91.2%	-90.7%	-91.8%	-92.5%	-92.8%	-88.3%	-86.7%

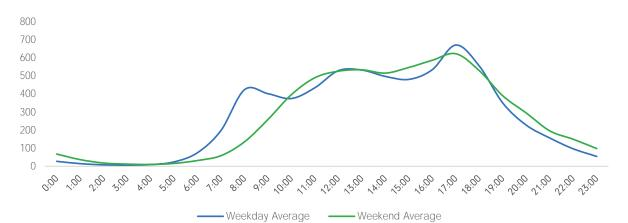


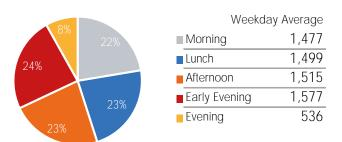


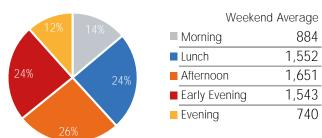


5th Ave at 42nd St

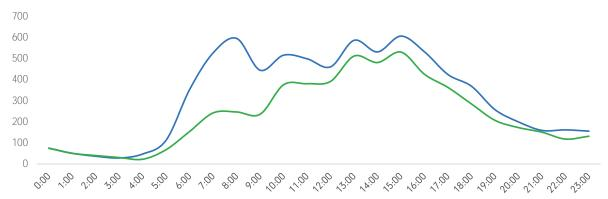
	Monday	Tuesday	Wednesday	Thursday	Friday	Saturday	Sunday
This Year Daily Average	6,829	7,719	6,932	6,176	5,822	7,693	5,372
Last Year Daily Aveage	78,695	83,591	85,510	81,608	81,507	65,352	42,836
YoY % Change	-91 3%	-90.8%	-91 9%	-92.4%	-92 9%	-88.2%	-87 5%

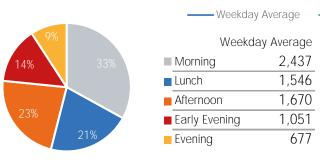


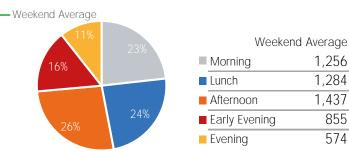




	Monday	Tuesday	Wednesday	Thursday	Friday	Saturday	Sunday
This Year Daily Average	7,594	8,337	8,039	7,083	7,613	6,435	4,951
Last Year Daily Aveage	67,209	71,048	72,960	73,686	70,900	48,329	37,956
YoY % Change	-88.7%	-88.3%	-89.0%	-90.4%	-89.3%	-86.7%	-87.0%

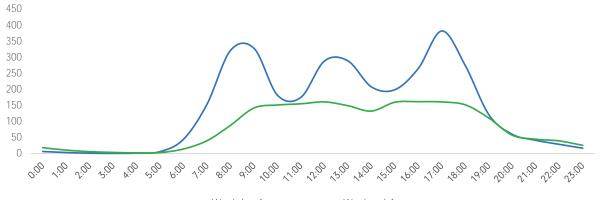


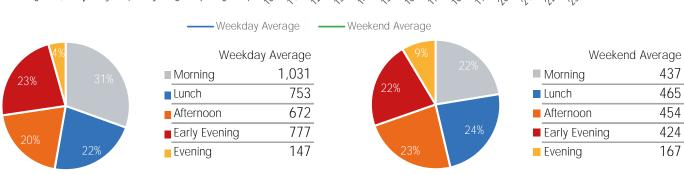




3rd Ave at 42nd St

	Monday	Tuesday	Wednesday	Thursday	Friday	Saturday	Sunday
This Year Daily Average	3,215	3,771	3,869	3,304	2,840	2,103	1,880
Last Year Daily Aveage	34,767	39,436	40,994	44,160	38,138	18,237	15,428
YoY % Change	-90.8%	-90.4%	-90.6%	-92.5%	-92.6%	-88.5%	-87.8%





1,256

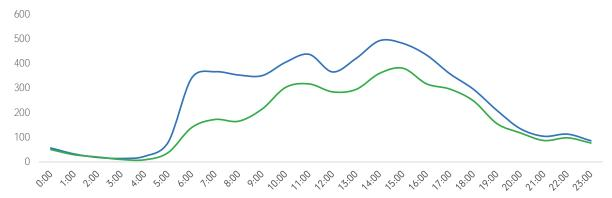
1,284

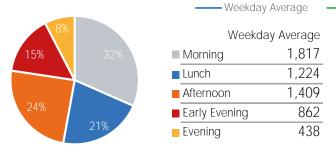
1,437

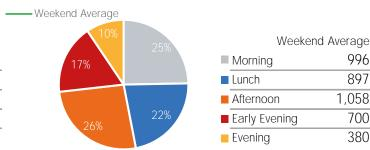
855

574

	Monday	Tuesday	Wednesday	Thursday	Friday	Saturday	Sunday
This Year Daily Average	5,968	6,163	6,193	5,920	5,629	4,671	3,703
Last Year Daily Aveage	59,910	63,235	65,462	65,369	64,489	57,033	40,752
YoY % Change	-90.0%	-90.3%	-90.5%	-90.9%	-91.3%	-91.8%	-90.9%

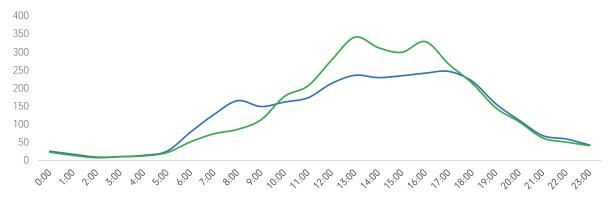


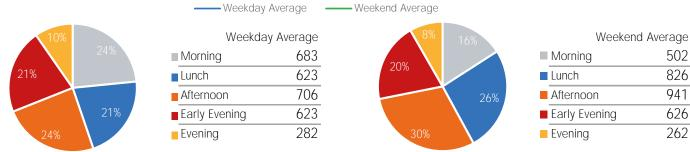




5th Ave at 35th St

	Monday	Tuesday	Wednesday	Thursday	Friday	Saturday	Sunday
This Year Daily Average	2,806	3,349	3,086	2,901	2,965	3,586	2,909
Last Year Daily Aveage	43,150	46,206	47,956	48,083	43,783	36,069	26,939
YoY % Change	-93.5%	-92.8%	-93.6%	-94.0%	-93.2%	-90.1%	-89.2%





996

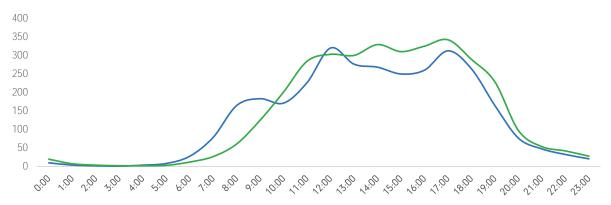
897

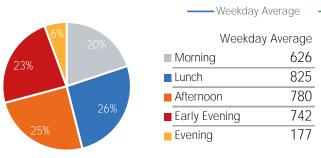
700

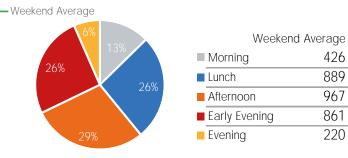
380

1,058

	Monday	Tuesday	Wednesday	Thursday	Friday	Saturday	Sunday
This Year Daily Average	2,955	3,831	3,261	3,159	2,669	3,360	3,438
Last Year Daily Aveage	45,527	46,635	48,703	49,412	46,539	35,494	29,168
YoY % Change	-93.5%	-91.8%	-93.3%	-93.6%	-94.3%	-90.5%	-88.2%

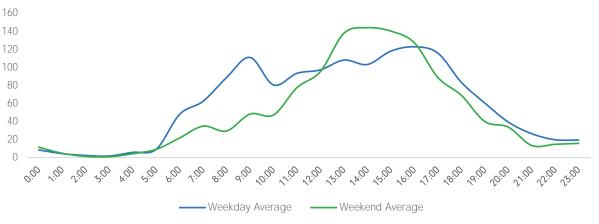


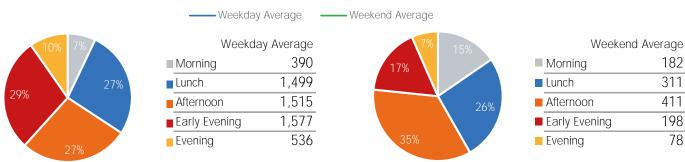




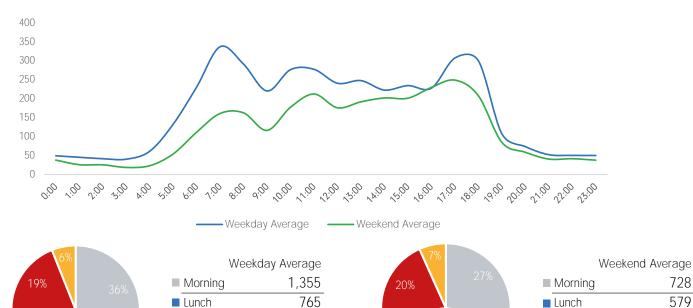
Madison Ave at 45th St

	Monday	Tuesday	Wednesday	Thursday	Friday	Saturday	Sunday
This Year Daily Average	1,358	1,586	1,569	1,328	1,306	1,349	1,073
Last Year Daily Aveage	27,984	30,353	31,780	31,459	27,480	13,937	9,918
YoY % Change	-95.1%	-94.8%	-95.1%	-95.8%	-95.2%	-90.3%	-89.2%





	Monday	Tuesday	Wednesday	Thursday	Friday	Saturday	Sunday
This Year Daily Average	4,004	4,754	4,675	3,625	3,514	2,995	2,693
Last Year Daily Aveage	35,463	38,006	38,746	38,278	33,788	16,333	12,670
YoY % Change	-88.7%	-87.5%	-87.9%	-90.5%	-89.6%	-81.7%	-78.7%



684

714

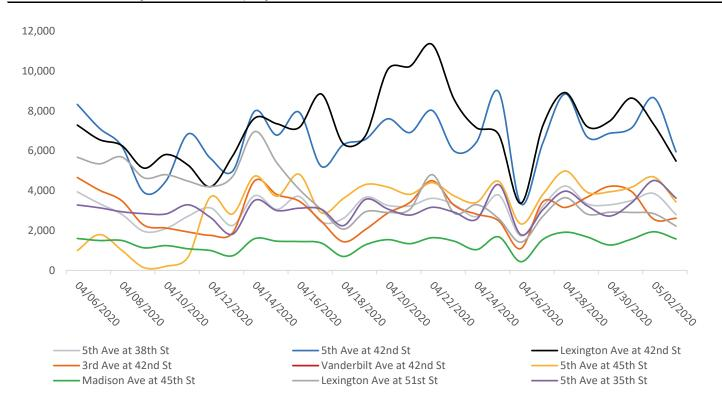
226

Pedestrian Counts by Location Group by Date

Afternoon

Evening

■ Early Evening



632

541

178

Afternoon

Evening

Early Evening

	5th Ave at 38th St	5th Ave at 42nd St	Lexington Ave at 42nd St	3rd Ave at 42nd St	Vanderbilt Ave at 42nd St	5th Ave at 45th St	Madison Ave at 45th St	Lexington Ave at 51st St	5th Ave at 35th St
04/06/2020	3,939	8,325	7,286	4,658	6,386	993	1,600	5,673	3,280
04/07/2020	3,347	7,126	6,558	4,020	5,719	1,795	1,497	5,344	3,138
04/08/2020	2,816	6,238	6,266	3,498	4,741	1,013	1,501	5,689	2,941
04/09/2020	1,957	3,916	5,130	2,271	4,680	141	1,131	4,646	2,846
04/10/2020	2,097	4,488	5,811	2,124	4,477	208	1,242	4,800	2,832
04/11/2020	2,722	6,847	5,273	1,926	4,048	681	1,080	4,474	3,288
04/12/2020	3,137	5,623	4,194	1,757	3,706	3,683	997	4,199	2,658
04/13/2020	2,253	4,975	5,735	1,880	4,056	2,831	734	4,708	1,815
04/14/2020	3,748	7,987	7,637	4,496	5,738	4,727	1,592	6,962	3,512
04/15/2020	3,059	6,783	7,353	3,803	6,088	3,715	1,464	5,390	3,002
04/16/2020	3,706	7,935	7,162	3,473	6,942	4,823	1,446	4,073	3,118
04/17/2020	2,434	5,218	8,846	2,467	6,542	2,888	1,372	3,054	3,069
04/18/2020	2,612	6,311	6,343	1,437	3,941	3,606	697	2,070	2,245
04/19/2020	3,670	6,575	6,766	2,054	4,498	4,305	1,284	2,940	3,563
04/20/2020	3,259	7,602	10,074	2,871	7,179	4,176	1,542	2,909	3,079
04/21/2020	3,236	6,912	10,233	3,411	5,901	3,816	1,339	3,064	2,772
04/22/2020	3,616	8,022	11,330	4,497	7,870	4,397	1,638	4,801	3,165
04/23/2020	3,296	5,981	8,558	3,256	6,594	3,732	1,462	2,865	2,915
04/24/2020	2,699	6,432	7,154	2,820	5,669	3,409	1,039	3,296	2,561
04/25/2020	3,777	8,961	6,816	2,484	5,479	4,468	1,681	2,594	4,303
04/26/2020	1,733	3,343	3,364	1,094	2,770	2,332	435	1,413	1,790
04/27/2020	3,224	6,413	7,280	3,450	6,250	3,819	1,556	2,724	3,049
04/28/2020	4,230	8,849	8,918	3,156	7,293	4,985	1,914	3,646	3,972
04/29/2020	3,338	6,686	7,208	3,677	6,073	3,918	1,673	2,819	3,236
04/30/2020	3,289	6,873	7,483	4,215	5,464	3,940	1,273	2,915	2,724
05/01/2020	3,503	7,151	8,642	3,947	5,827	4,172	1,570	2,905	3,396
05/02/2020	3,855	8,654	7,307	2,563	5,214	4,686	1,936	2,841	4,508
	2,791	5,946	5,480	2,614	3,837	3,433	1,576	2,219	3,626