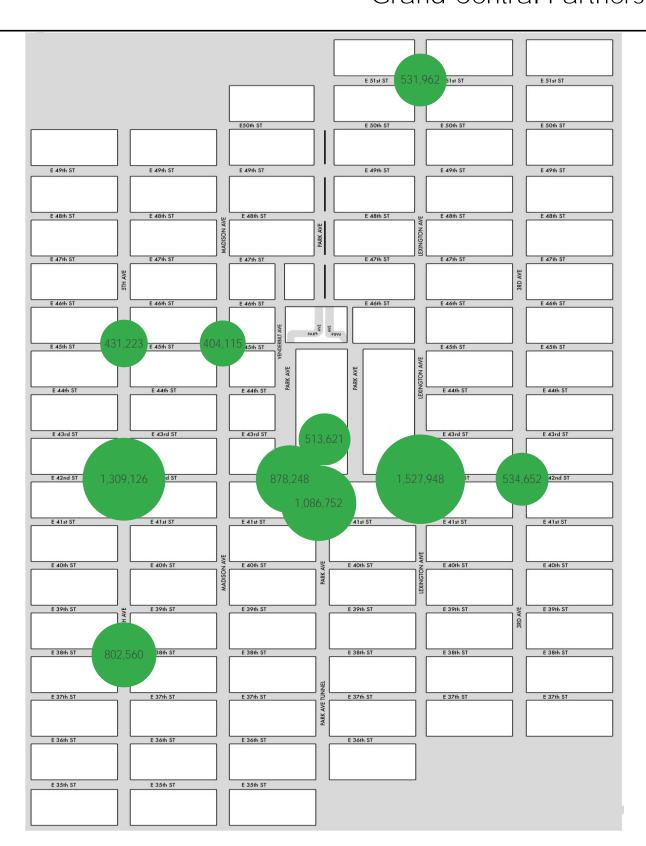
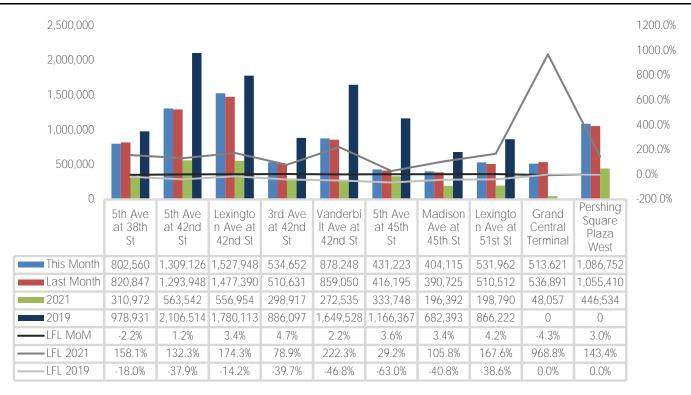


## Pedestrian Report Grand Central Partnership

Мар

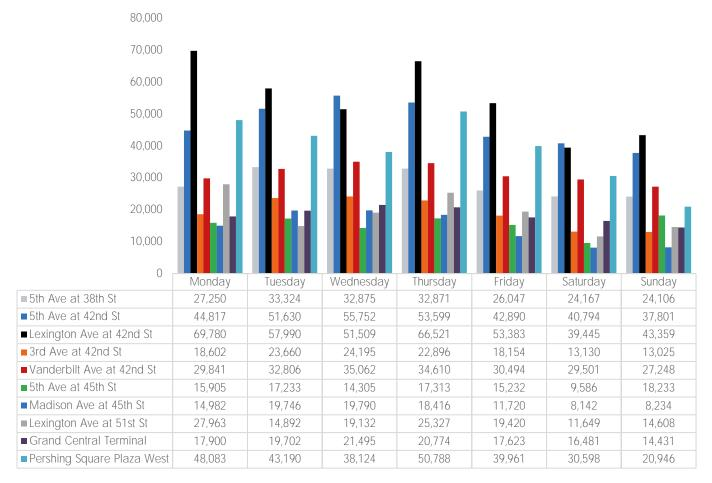


# SPRINGBOARD.



<sup>\*</sup>Throughout this report, month-on-month trends are calculated using daily averages

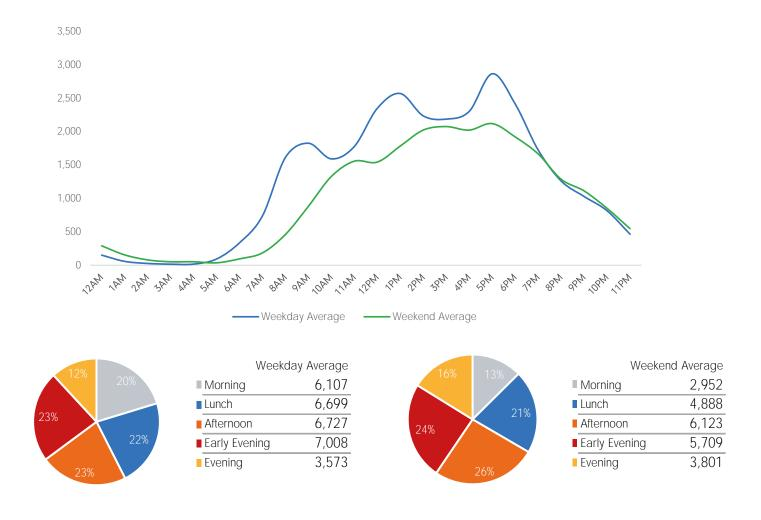
#### Average Pedestrian Counts by Weekday



<sup>\*</sup>counts for Grand Central Terminal are only for the entrance to Grand Central Terminal corner of Vanderbilt Ave and 42nd St

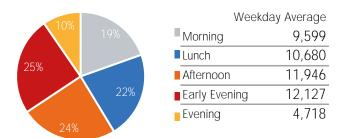
SB.

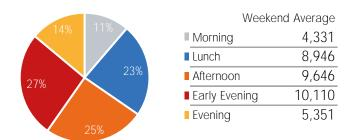
	Monday	Tuesday	Wednesday	Thursday	Friday	Saturday	Sunday
May Daily Average	27,250	33,324	32,875	32,871	26,047	24,167	24,106
April Daily Average	27,797	31,427	31,557	28,914	33,235	28,867	23,415
MoM% Change	-2.0%	6.0%	4.2%	13.7%	-21.6%	-16.3%	3.0%
2021 Daily Average	11,318	12,173	11,436	12,899	12,462	10,601	6,854
% v 2021 Change	140.8%	173.7%	187.5%	154.8%	109.0%	128.0%	251.7%
2019 Daily Average	35,510	39,932	41,111	40,390	40,085	27,506	20,199
% v 2019 Change	-23.3%	-16.5%	-20.0%	-18.6%	-35.0%	-12.1%	19.3%



	Monday	Tuesday	Wednesday	Thursday	Friday	Saturday	Sunday
May Daily Average	44,817	51,630	55,752	53,599	42,890	40,794	37,801
April Daily Average	44,114	46,701	51,030	47,551	53,181	46,383	34,527
MoM% Change	1.6%	10.6%	9.3%	12.7%	-19.4%	-12.1%	9.5%
2021 Daily Average	18,737	21,895	20,965	24,476	22,858	19,689	12,266
% v 2021 Change	139.2%	135.8%	165.9%	119.0%	87.6%	107.2%	208.2%
2019 Daily Average	74,279	81,479	86,145	82,819	87,092	65,465	49,350
% v 2019 Change	-39.7%	-36.6%	-35.3%	-35.3%	-50.8%	-37.7%	-23.4%

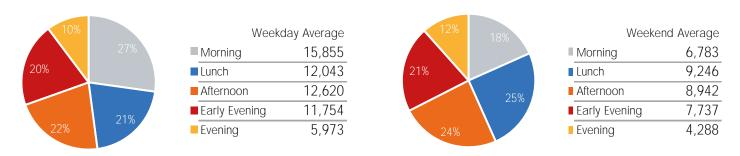




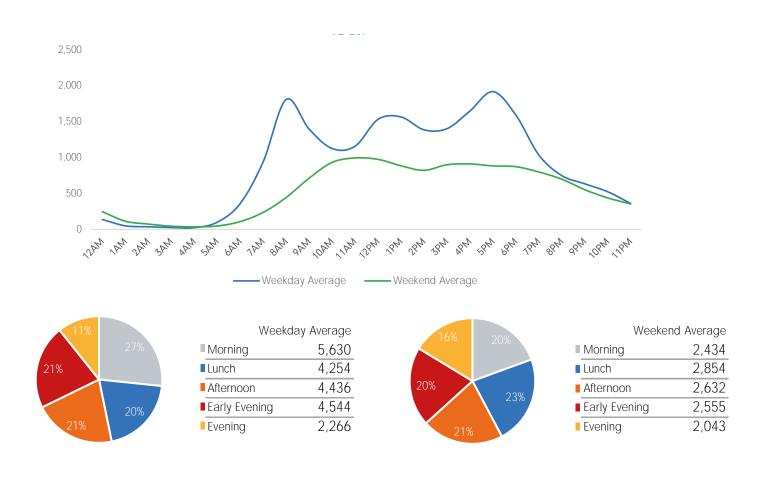


	Monday	Tuesday	Wednesday	Thursday	Friday	Saturday	Sunday
May Daily Average	69,780	57,990	51,509	66,521	53,383	39,445	43,359
April Daily Average	61,735	52,551	46,127	59,000	63,698	46,932	39,307
MoM% Change	13.0%	10.4%	11.7%	12.7%	-16.2%	-16.0%	10.3%
2021 Daily Average	20,255	23,325	21,832	24,034	22,778	15,767	11,248
% v 2021 Change	244.5%	148.6%	135.9%	176.8%	134.4%	150.2%	285.5%
2019 Daily Average	62,011	70,266	73,691	75,688	75,524	49,319	38,530
% v 2019 Change	12.5%	-17.5%	-30.1%	-12.1%	-29.3%	-20.0%	12.5%

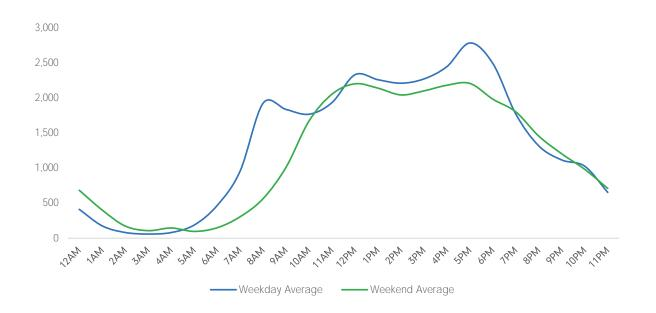


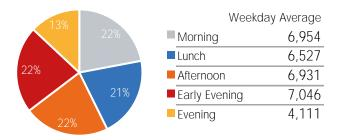


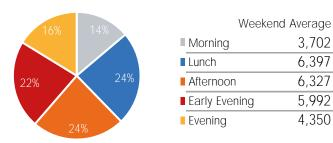
	Monday	Tuesday	Wednesday	Thursday	Friday	Saturday	Sunday
May Daily Average	18,602	23,660	24,195	22,896	18,154	13,130	13,025
April Daily Average	18,215	20,619	20,943	19,786	20,698	15,232	12,164
MoM% Change	2.1%	14.7%	15.5%	15.7%	-12.3%	-13.8%	7.1%
2021 Daily Average	11,506	13,758	12,255	13,265	11,932	6,700	5,314
% v 2021 Change	61.7%	72.0%	97.4%	72.6%	52.1%	96.0%	145.1%
2019 Daily Average	31,052	36,658	37,378	45,489	38,886	17,790	14,272
% v 2019 Change	-40.1%	-35.5%	-35.3%	-49.7%	-53.3%	-26.2%	-8.7%



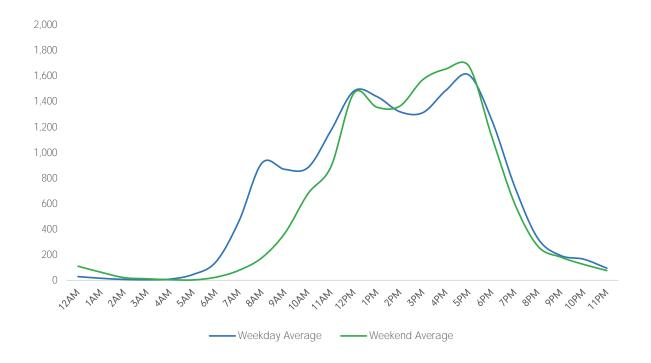
	Monday	Tuesday	Wednesday	Thursday	Friday	Saturday	Sunday
May Daily Average	29,841	32,806	35,062	34,610	30,494	29,501	27,248
April Daily Average	27,776	30,007	33,486	30,769	34,296	32,646	25,783
MoM% Change	7.4%	9.3%	4.7%	12.5%	-11.1%	-9.6%	5.7%
2021 Daily Average	9,779	10,450	9,058	11,893	9,791	10,201	6,962
% v 2021 Change	205.2%	213.9%	287.1%	191.0%	211.4%	189.2%	291.4%
2019 Daily Average	54,414	61,804	64,829	65,561	68,236	57,087	40,452
% v 2019 Change	-45.2%	-46.9%	-45.9%	-47.2%	-55.3%	-48.3%	-32.6%

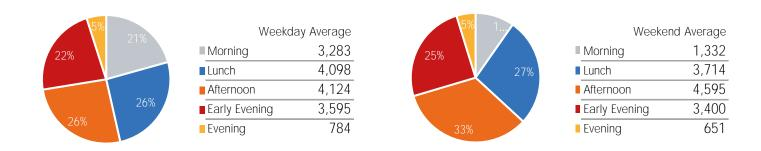




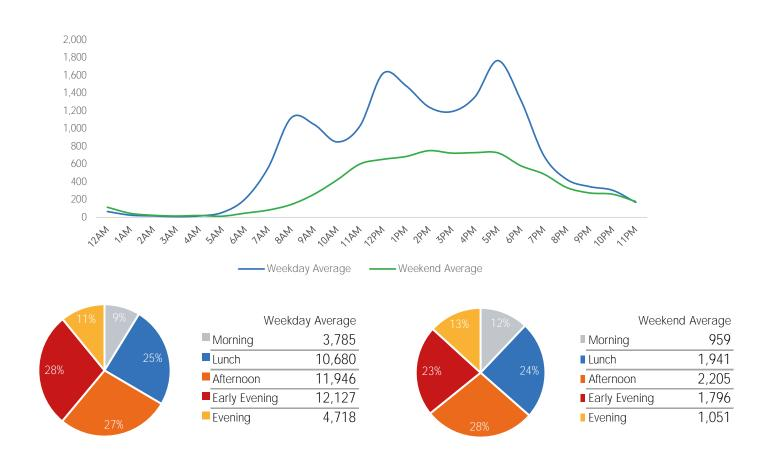


May Daily Average	Monday 15,905	Tuesday 17,233	Wednesday 14,305	Thursday 17,313	Friday 15,232	Saturday 9,586	Sunday 18,233
April Daily Average	13,902	15,560	12,756	15,312	18,184	11,803	16,533
MoM% Change	14.4%	10.8%	12.1%	13.1%	-16.2%	-18.8%	10.3%
2021 Daily Average	12,109	13,588	12,634	14,129	12,881	10,512	7,585
% v 2021 Change	31.4%	26.8%	13.2%	22.5%	18.3%	-8.8%	140.4%
2019 Daily Average	38,383	45,007	47,638	48,717	49,531	35,553	26,764
% v 2019 Change	-58.6%	-61.7%	-70.0%	-64.5%	-69.2%	-73.0%	-31.9%

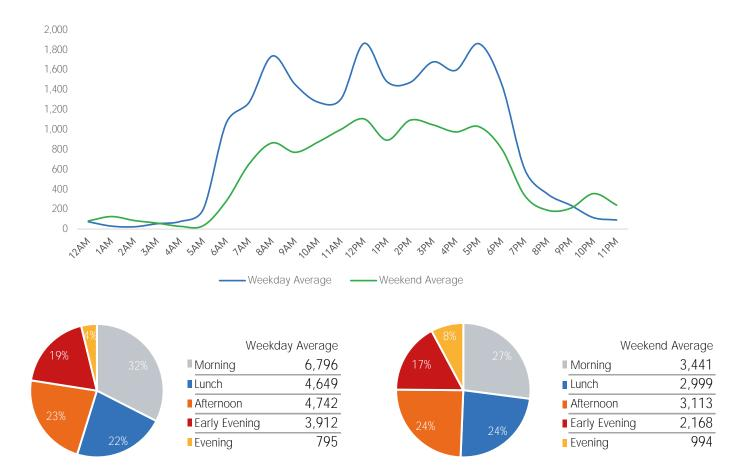




	Monday	Tuesday	Wednesday	Thursday	Friday	Saturday	Sunday
May Daily Average	14,982	19,746	19,790	18,416	11,720	8,142	8,234
April Daily Average	14,662	17,527	17,820	16,020	13,922	10,068	7,662
MoM% Change	2.2%	12.7%	11.1%	15.0%	-15.8%	-19.1%	7.5%
2021 Daily Average	7,713	8,778	8,439	9,151	7,485	4,428	3,105
% v 2021 Change	94.2%	125.0%	134.5%	101.2%	56.6%	83.9%	165.2%
2019 Daily Average	23,741	29,957	32,272	32,388	29,470	13,262	9,509
% v 2019 Change	-36.9%	-34.1%	-38.7%	-43.1%	-60.2%	-38.6%	-13.4%

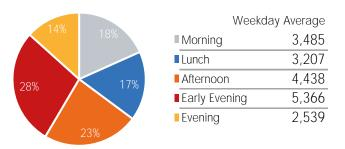


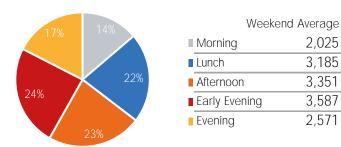
	Monday	Tuesday	Wednesday	Thursday	Friday	Saturday	Sunday
May Daily Average	27,963	14,892	19,132	25,327	19,420	11,649	14,608
April Daily Average	24,728	13,496	17,129	21,985	23,175	13,867	13,248
MoM% Change	13.1%	10.3%	11.7%	15.2%	-16.2%	-16.0%	10.3%
2021 Daily Average	10,108	7,437	7,816	8,155	8,044	4,573	3,565
% v 2021 Change	176.6%	100.2%	144.8%	210.6%	141.4%	154.7%	309.8%
2019 Daily Average	31,597	37,532	41,369	40,222	36,739	16,241	12,857
% v 2019 Change	-11.5%	-60.3%	-53.8%	-37.0%	-47.1%	-28.3%	13.6%



	Monday	Tuesday	Wednesday	Thursday	Friday	Saturday	Sunday
May Daily Average	17,900	19,702	21,495	20,774	17,623	16,481	14,431
April Daily Average	17,751	21,132	22,727	19,096	20,015	18,784	14,720
MoM% Change	0.8%	-6.8%	-5.4%	8.8%	-12.0%	-12.3%	-2.0%
2021 Daily Average	1,682	1,677	1,589	1,579	2,053	1,924	1,512
% v 2021 Change	964.1%	1074.8%	1253.2%	1216.0%	758.6%	756.8%	854.4%

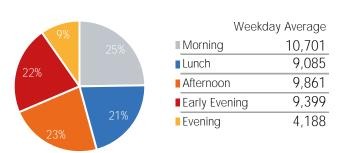


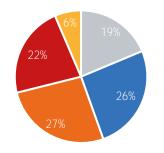




	Monday	Tuesday	Wednesday	Thursday	Friday	Saturday	Sunday
May Daily Average	48,083	43,190	38,124	50,788	39,961	30,598	20,946
April Daily Average	42,545	39,132	34,144	44,930	47,676	36,445	18,982
MoM% Change	13.0%	10.4%	11.7%	13.0%	-16.2%	-16.0%	10.3%
2021 Daily Average	15,895	21,598	17,034	20,851	16,934	11,348	7,976
% v 2021 Change	202.5%	100.0%	123.8%	143.6%	136.0%	169.6%	162.6%

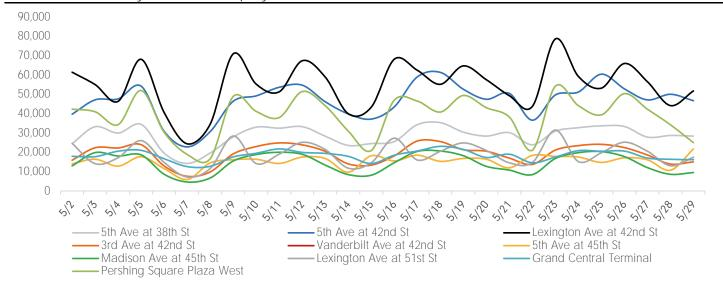






Weekend	l Average
Morning	4,452
Lunch	6,153
Afternoon	6,323
■ Early Evening	5,348
Evening	1,531

### Pedestrian Counts by Location Group by Date



#### Pedestrian Counts by Location Group by Date

05/02/2022     24,515     39,699     61,430     15,901     27,223     14,034     12,987     24,622       05/03/2022     33,250     47,143     55,015     22,364     29,863     16,427     19,860     14,127       05/04/2022     34,438     54,201     66,087     23,949     35,164     17,722     18,676     26,051       05/04/2022     19,576     30,850     40,563     12,937     23,364     11,574     8,647     14,758       05/04/2022     19,630     30,711     34,572     9,869     23,014     14,540     6,730     11,651       05/09/2022     27,980     46,404     70,918     19,163     28,527     16,162     15,502     28,417       05/10/2022     33,266     54,725     67,367     23,847     34,303     17,533     18,962     25,162       05/13/2022     28,332     46,156     58,906     20,494     34,119     16,803     13,398     21,426       05/13/2022     23,553     39,879     39,941     14,014		5th Ave at 38th St	5th Ave at 42nd St	Lexington Ave at 42nd St	3rd Ave at 42nd St	Vanderbilt Ave at 42nd St	5th Ave at 45th St	Madison Ave at 45th St	Lexington Ave at 51st St	
05/04/2022     29,976     47,623     46,369     22,237     31,858     12,867     18,099     17,220       05/05/2022     34,438     54,201     68,087     23,949     35,164     17,722     18,676     26,051       05/06/2022     19,576     30,850     40,563     12,937     23,364     11,574     8,647     14,758       05/07/2022     19,630     30,711     34,572     9,869     23,014     14,540     6,730     11,651       05/09/2022     27,980     46,404     70,918     19,163     28,527     16,162     15,502     28,417       05/10/2022     33,007     49,193     55,253     22,981     31,251     16,394     18,881     14,184       05/11/2022     33,266     54,725     67,367     23,847     34,303     17,533     18,962     25,162       05/13/2022     28,332     46,156     58,906     20,494     34,119     16,803     13,398     21,426       05/14/2022     37,5182     43,364     13,393     25,883	05/02/2022	24,515	39,699	61,430	15,901	27,223	14,034	12,987	24,622	
05/05/2022     34,438     54,201     68,087     23,949     35,164     17,722     18,676     26,051       05/06/2022     19,576     30,850     40,563     12,937     23,364     11,574     8,647     14,758       05/07/2022     19,630     30,711     34,572     9,869     23,014     14,540     6,730     11,651       05/09/2022     27,980     46,404     70,918     19,163     28,527     16,162     15,502     28,417       05/10/2022     33,3007     49,193     55,253     22,981     31,251     16,394     18,851     14,184       05/11/2022     32,487     53,635     51,299     24,866     34,142     14,252     20,025     19,054       05/12/2022     33,266     54,725     67,367     23,847     34,303     17,533     18,962     25,162       05/13/2022     28,533     39,879     39,941     14,014     31,072     9,710     8,486     11,797       05/15/2022     24,522     37,182     43,364     13,393	05/03/2022	33,250	47,143	55,015	22,364	29,863	16,427	19,860	14,127	
05/06/2022     19,576     30,850     40,563     12,937     23,364     11,574     8,647     14,758       05/07/2022     14,243     22,813     24,395     7,592     19,346     5,931     4,648     7,203       05/08/2022     19,630     30,711     34,572     9,869     23,014     14,540     6,730     11,651       05/09/2022     27,980     46,404     70,918     19,163     28,527     16,162     15,502     28,417       05/10/2022     33,007     49,193     55,253     22,981     31,251     16,394     18,851     14,184       05/11/2022     33,266     54,725     67,367     23,847     34,303     17,533     18,962     25,162       05/13/2022     23,352     46,156     58,906     20,494     34,119     16,803     13,398     21,426       05/14/2022     23,553     39,879     39,941     14,014     31,072     9,710     8,486     11,797       05/15/2022     25,555     43,510     68,145     18,194	05/04/2022	29,976	47,623	46,369	22,237	31,858	12,867	18,099	17,220	
05/07/2022     14,243     22,813     24,395     7,592     19,346     5,931     4,648     7,203       05/08/2022     19,630     30,711     34,572     9,869     23,014     14,540     6,730     11,651       05/09/2022     27,980     46,404     70,918     19,163     28,527     16,162     15,502     28,417       05/10/2022     33,007     49,193     55,253     22,981     31,251     16,394     18,851     14,184       05/11/2022     32,487     53,635     51,299     24,866     34,142     14,252     20,025     19,054       05/12/2022     33,266     54,725     67,367     23,847     34,303     17,533     18,962     25,162       05/13/2022     28,332     46,156     58,906     20,494     34,119     16,803     13,398     21,426       05/14/2022     23,553     39,879     39,941     14,014     31,072     9,710     8,486     11,797       05/15/2022     24,522     37,182     43,364     13,393	05/05/2022	34,438	54,201	68,087	23,949	35,164	17,722	18,676	26,051	
05/08/2022     19,630     30,711     34,572     9,869     23,014     14,540     6,730     11,651       05/09/2022     27,980     46,404     70,918     19,163     28,527     16,162     15,502     28,417       05/10/2022     33,007     49,193     55,253     22,981     31,251     16,394     18,851     14,184       05/11/2022     32,487     53,635     51,299     24,866     34,142     14,252     20,025     19,054       05/12/2022     33,266     54,725     67,367     23,847     34,303     17,533     18,962     25,162       05/13/2022     28,332     46,156     58,906     20,494     34,119     16,803     13,398     21,426       05/14/2022     23,553     39,879     39,941     14,014     31,072     9,710     8,486     11,797       05/15/2022     24,522     37,182     43,364     13,393     25,883     18,238     8,172     14,612       05/16/2022     25,555     43,510     68,145     18,194	05/06/2022	19,576	30,850	40,563	12,937	23,364	11,574	8,647	14,758	
05/09/2022     27,980     46,404     70,918     19,163     28,527     16,162     15,502     28,417       05/10/2022     33,007     49,193     55,253     22,981     31,251     16,394     18,851     14,184       05/11/2022     32,487     53,635     51,299     24,866     34,142     14,252     20,025     19,054       05/12/2022     33,266     54,725     67,367     23,847     34,303     17,533     18,962     25,162       05/13/2022     28,332     46,156     58,906     20,494     34,119     16,803     13,398     21,426       05/14/2022     23,553     39,879     39,941     14,014     31,072     9,710     8,486     11,797       05/15/2022     24,522     37,182     43,364     13,393     25,883     18,238     8,172     14,612       05/16/2022     25,555     43,510     68,145     18,194     29,035     15,543     14,631     27,304       05/18/2022     35,342     61,338     55,169     25,553	05/07/2022	14,243	22,813	24,395	7,592	19,346	5,931	4,648	7,203	
05/10/2022     33,007     49,193     55,253     22,981     31,251     16,394     18,851     14,184       05/11/2022     32,487     53,635     51,299     24,866     34,142     14,252     20,025     19,054       05/12/2022     33,266     54,725     67,367     23,847     34,303     17,533     18,962     25,162       05/13/2022     28,332     46,156     58,906     20,494     34,119     16,803     13,398     21,426       05/14/2022     23,553     39,879     39,941     14,014     31,072     9,710     8,486     11,797       05/15/2022     24,522     37,182     43,364     13,393     25,883     18,238     8,172     14,612       05/16/2022     25,555     43,510     68,145     18,194     29,035     15,543     14,631     27,304       05/18/2022     35,342     61,338     55,169     25,553     39,185     15,325     20,672     20,492       05/19/2022     30,432     52,636     64,692     21,363	05/08/2022	19,630	30,711	34,572	9,869	23,014	14,540	6,730	11,651	
05/11/2022     32,487     53,635     51,299     24,866     34,142     14,252     20,025     19,054       05/12/2022     33,266     54,725     67,367     23,847     34,303     17,533     18,962     25,162       05/13/2022     28,332     46,156     58,906     20,494     34,119     16,803     13,398     21,426       05/14/2022     23,553     39,879     39,941     14,014     31,072     9,710     8,486     11,797       05/15/2022     24,522     37,182     43,364     13,393     25,883     18,238     8,172     14,612       05/16/2022     25,555     43,510     68,145     18,194     29,035     15,543     14,631     27,304       05/17/2022     34,310     58,994     62,435     25,832     36,056     18,527     20,461     16,032       05/18/2022     35,342     61,338     55,169     25,553     39,185     15,325     20,672     20,492       05/19/2022     30,432     52,636     64,692     21,363	05/09/2022	27,980	46,404	70,918	19,163	28,527	16,162	15,502	28,417	
05/12/2022     33,266     54,725     67,367     23,847     34,303     17,533     18,962     25,162       05/13/2022     28,332     46,156     58,906     20,494     34,119     16,803     13,398     21,426       05/14/2022     23,553     39,879     39,941     14,014     31,072     9,710     8,486     11,797       05/15/2022     24,522     37,182     43,364     13,393     25,883     18,238     8,172     14,612       05/16/2022     25,555     43,510     68,145     18,194     29,035     15,543     14,631     27,304       05/17/2022     34,310     58,994     62,435     25,832     36,056     18,527     20,461     16,032       05/18/2022     35,342     61,338     55,169     25,553     39,185     15,325     20,672     20,492       05/19/2022     30,432     52,636     64,692     21,363     34,911     16,837     18,245     24,863       05/20/2022     28,403     47,440     57,549     20,566	05/10/2022	33,007	49,193	55,253	22,981	31,251	16,394	18,851	14,184	
OS/13/2022     28,332     46,156     58,906     20,494     34,119     16,803     13,398     21,426       O5/14/2022     23,553     39,879     39,941     14,014     31,072     9,710     8,486     11,797       O5/15/2022     24,522     37,182     43,364     13,393     25,883     18,238     8,172     14,612       O5/16/2022     25,555     43,510     68,145     18,194     29,035     15,543     14,631     27,304       O5/17/2022     34,310     58,994     62,435     25,832     36,056     18,527     20,461     16,032       05/18/2022     35,342     61,338     55,169     25,553     39,185     15,325     20,672     20,492       05/19/2022     30,432     52,636     64,692     21,363     34,911     16,837     18,245     24,863       05/20/2022     28,403     47,440     57,549     20,566     32,413     16,421     12,743     20,935       05/21/2022     30,898     36,619     43,741     13,767	05/11/2022	32,487	53,635	51,299	24,866	34,142	14,252	20,025	19,054	
05/14/2022     23,553     39,879     39,941     14,014     31,072     9,710     8,486     11,797       05/15/2022     24,522     37,182     43,364     13,393     25,883     18,238     8,172     14,612       05/16/2022     25,555     43,510     68,145     18,194     29,035     15,543     14,631     27,304       05/17/2022     34,310     58,994     62,435     25,832     36,056     18,527     20,461     16,032       05/18/2022     35,342     61,338     55,169     25,553     39,185     15,325     20,672     20,492       05/19/2022     30,432     52,636     64,692     21,363     34,911     16,837     18,245     24,863       05/20/2022     28,403     47,440     57,549     20,566     32,413     16,421     12,743     20,935       05/21/2022     30,959     49,655     49,277     16,994     35,233     11,970     10,801     14,736       05/23/2022     33,898     36,619     43,741     13,767	05/12/2022	33,266	54,725	67,367	23,847	34,303	17,533	18,962	25,162	
05/15/2022     24,522     37,182     43,364     13,393     25,883     18,238     8,172     14,612       05/16/2022     25,555     43,510     68,145     18,194     29,035     15,543     14,631     27,304       05/17/2022     34,310     58,994     62,435     25,832     36,056     18,527     20,461     16,032       05/18/2022     35,342     61,338     55,169     25,553     39,185     15,325     20,672     20,492       05/19/2022     30,432     52,636     64,692     21,363     34,911     16,837     18,245     24,863       05/20/2022     28,403     47,440     57,549     20,566     32,413     16,421     12,743     20,935       05/21/2022     30,157     50,465     49,277     16,994     35,233     11,970     10,801     14,554       05/22/2022     23,898     36,619     43,741     13,767     28,134     18,392     8,470     14,736       05/23/2022     30,950     49,655     78,628     21,151	05/13/2022	28,332	46,156	58,906	20,494	34,119	16,803	13,398	21,426	
05/16/2022     25,555     43,510     68,145     18,194     29,035     15,543     14,631     27,304       05/17/2022     34,310     58,994     62,435     25,832     36,056     18,527     20,461     16,032       05/18/2022     35,342     61,338     55,169     25,553     39,185     15,325     20,672     20,492       05/19/2022     30,432     52,636     64,692     21,363     34,911     16,837     18,245     24,863       05/20/2022     28,403     47,440     57,549     20,566     32,413     16,421     12,743     20,935       05/21/2022     30,157     50,465     49,277     16,994     35,233     11,970     10,801     14,554       05/22/2022     23,898     36,619     43,741     13,767     28,134     18,392     8,470     14,736       05/23/2022     30,950     49,655     78,628     21,151     34,578     17,882     16,807     31,510       05/24/2022     32,729     51,191     59,258     23,463	05/14/2022	23,553	39,879	39,941	14,014	31,072	9,710	8,486	11,797	
05/17/2022     34,310     58,994     62,435     25,832     36,056     18,527     20,461     16,032       05/18/2022     35,342     61,338     55,169     25,553     39,185     15,325     20,672     20,492       05/19/2022     30,432     52,636     64,692     21,363     34,911     16,837     18,245     24,863       05/20/2022     28,403     47,440     57,549     20,566     32,413     16,421     12,743     20,935       05/21/2022     30,157     50,465     49,277     16,994     35,233     11,970     10,801     14,554       05/22/2022     23,898     36,619     43,741     13,767     28,134     18,392     8,470     14,736       05/23/2022     30,950     49,655     78,628     21,151     34,578     17,882     16,807     31,510       05/24/2022     32,729     51,191     59,258     23,463     34,055     17,585     19,813     15,224       05/25/2022     33,695     60,410     53,199     24,124	05/15/2022	24,522	37,182	43,364	13,393	25,883	18,238	8,172	14,612	
05/18/2022     35,342     61,338     55,169     25,553     39,185     15,325     20,672     20,492       05/19/2022     30,432     52,636     64,692     21,363     34,911     16,837     18,245     24,863       05/20/2022     28,403     47,440     57,549     20,566     32,413     16,421     12,743     20,935       05/21/2022     30,157     50,465     49,277     16,994     35,233     11,970     10,801     14,554       05/22/2022     23,898     36,619     43,741     13,767     28,134     18,392     8,470     14,736       05/23/2022     30,950     49,655     78,628     21,151     34,578     17,882     16,807     31,510       05/24/2022     32,729     51,191     59,258     23,463     34,055     17,585     19,813     15,224       05/25/2022     33,349     52,832     65,937     24,124     35,062     14,775     20,365     19,760       05/28/2022     27,878     47,114     56,515     18,620	05/16/2022	25,555	43,510	68,145	18,194	29,035	15,543	14,631	27,304	
05/19/2022     30,432     52,636     64,692     21,363     34,911     16,837     18,245     24,863       05/20/2022     28,403     47,440     57,549     20,566     32,413     16,421     12,743     20,935       05/21/2022     30,157     50,465     49,277     16,994     35,233     11,970     10,801     14,554       05/22/2022     23,898     36,619     43,741     13,767     28,134     18,392     8,470     14,736       05/23/2022     30,950     49,655     78,628     21,151     34,578     17,882     16,807     31,510       05/24/2022     32,729     51,191     59,258     23,463     34,055     17,585     19,813     15,224       05/25/2022     33,695     60,410     53,199     24,124     35,062     14,775     20,365     19,760       05/26/2022     33,349     52,832     65,937     22,426     34,063     17,159     17,780     25,230       05/28/2022     27,878     47,114     56,515     18,620	05/17/2022	34,310	58,994	62,435	25,832	36,056	18,527	20,461	16,032	
05/20/2022     28,403     47,440     57,549     20,566     32,413     16,421     12,743     20,935       05/21/2022     30,157     50,465     49,277     16,994     35,233     11,970     10,801     14,554       05/22/2022     23,898     36,619     43,741     13,767     28,134     18,392     8,470     14,736       05/23/2022     30,950     49,655     78,628     21,151     34,578     17,882     16,807     31,510       05/24/2022     32,729     51,191     59,258     23,463     34,055     17,585     19,813     15,224       05/25/2022     33,695     60,410     53,199     24,124     35,062     14,775     20,365     19,760       05/26/2022     33,349     52,832     65,937     22,426     34,063     17,159     17,780     25,230       05/27/2022     27,878     47,114     56,515     18,620     32,079     16,128     12,090     20,561       05/28/2022     28,713     50,018     44,166     13,920	05/18/2022	35,342	61,338	55,169	25,553	39,185	15,325	20,672	20,492	
05/21/2022     30,157     50,465     49,277     16,994     35,233     11,970     10,801     14,554       05/22/2022     23,898     36,619     43,741     13,767     28,134     18,392     8,470     14,736       05/23/2022     30,950     49,655     78,628     21,151     34,578     17,882     16,807     31,510       05/24/2022     32,729     51,191     59,258     23,463     34,055     17,585     19,813     15,224       05/25/2022     33,695     60,410     53,199     24,124     35,062     14,775     20,365     19,760       05/26/2022     33,349     52,832     65,937     22,426     34,063     17,159     17,780     25,230       05/27/2022     27,878     47,114     56,515     18,620     32,079     16,128     12,090     20,561       05/28/2022     28,713     50,018     44,166     13,920     32,354     10,732     8,631     13,043	05/19/2022	30,432	52,636	64,692	21,363	34,911	16,837	18,245	24,863	
05/22/2022   23,898   36,619   43,741   13,767   28,134   18,392   8,470   14,736     05/23/2022   30,950   49,655   78,628   21,151   34,578   17,882   16,807   31,510     05/24/2022   32,729   51,191   59,258   23,463   34,055   17,585   19,813   15,224     05/25/2022   33,695   60,410   53,199   24,124   35,062   14,775   20,365   19,760     05/26/2022   33,349   52,832   65,937   22,426   34,063   17,159   17,780   25,230     05/27/2022   27,878   47,114   56,515   18,620   32,079   16,128   12,090   20,561     05/28/2022   28,713   50,018   44,166   13,920   32,354   10,732   8,631   13,043	05/20/2022	28,403	47,440	57,549	20,566	32,413	16,421	12,743	20,935	
05/23/2022   30,950   49,655   78,628   21,151   34,578   17,882   16,807   31,510     05/24/2022   32,729   51,191   59,258   23,463   34,055   17,585   19,813   15,224     05/25/2022   33,695   60,410   53,199   24,124   35,062   14,775   20,365   19,760     05/26/2022   33,349   52,832   65,937   22,426   34,063   17,159   17,780   25,230     05/27/2022   27,878   47,114   56,515   18,620   32,079   16,128   12,090   20,561     05/28/2022   28,713   50,018   44,166   13,920   32,354   10,732   8,631   13,043	05/21/2022	30,157	50,465	49,277	16,994	35,233	11,970	10,801	14,554	
05/24/2022 32,729 51,191 59,258 23,463 34,055 17,585 19,813 15,224   05/25/2022 33,695 60,410 53,199 24,124 35,062 14,775 20,365 19,760   05/26/2022 33,349 52,832 65,937 22,426 34,063 17,159 17,780 25,230   05/27/2022 27,878 47,114 56,515 18,620 32,079 16,128 12,090 20,561   05/28/2022 28,713 50,018 44,166 13,920 32,354 10,732 8,631 13,043	05/22/2022	23,898	36,619	43,741	13,767	28,134	18,392	8,470	14,736	
05/25/2022 33,695 60,410 53,199 24,124 35,062 14,775 20,365 19,760   05/26/2022 33,349 52,832 65,937 22,426 34,063 17,159 17,780 25,230   05/27/2022 27,878 47,114 56,515 18,620 32,079 16,128 12,090 20,561   05/28/2022 28,713 50,018 44,166 13,920 32,354 10,732 8,631 13,043	05/23/2022	30,950	49,655	78,628	21,151	34,578	17,882	16,807	31,510	
05/26/2022 33,349 52,832 65,937 22,426 34,063 17,159 17,780 25,230   05/27/2022 27,878 47,114 56,515 18,620 32,079 16,128 12,090 20,561   05/28/2022 28,713 50,018 44,166 13,920 32,354 10,732 8,631 13,043	05/24/2022	32,729	51,191	59,258	23,463	34,055	17,585	19,813	15,224	
05/27/2022 27,878 47,114 56,515 18,620 32,079 16,128 12,090 20,561   05/28/2022 28,713 50,018 44,166 13,920 32,354 10,732 8,631 13,043	05/25/2022	33,695	60,410	53,199	24,124	35,062	14,775	20,365	19,760	
05/28/2022 28,713 50,018 44,166 13,920 32,354 10,732 8,631 13,043	05/26/2022	33,349	52,832	65,937	22,426	34,063	17,159	17,780	25,230	
00.774 4/400 51.750 45.070 21.074 21.770 0.570 17.404	05/27/2022	27,878	47,114	56,515	18,620	32,079	16,128	12,090	20,561	
05/29/2022 28,374 46,690 51,758 15,072 31,961 21,760 9,563 17,434	05/28/2022	28,713	50,018	44,166	13,920	32,354	10,732	8,631	13,043	
	05/29/2022	28,374	46,690	51,758	15,072	31,961	21,760	9,563	17,434	

Pedestrian	Counts k	ΟV	Location	Group	o by	y Date cont.

i cacsillali i	counts by	Location Group by Date	, cont.
	Grand	Pershing	
	Central	Square Plaza	
05 (00 (0000	Terminal 17,926	West 42,335	
05/02/2022			
05/03/2022	17,757	40,970	
05/04/2022	20,590	34,323	
05/05/2022	21,014	51,977	
05/06/2022	16,667	30,362	
05/07/2022	12,602	18,926	
05/08/2022	12,758	16,704	
05/09/2022	17,613	48,865	
05/10/2022	19,506	41,150	
05/11/2022	21,767	37,969	
05/12/2022	19,953	51,431	
05/13/2022	19,449	44,094	
05/14/2022	17,917	30,984	
05/15/2022	14,192	20,948	
05/16/2022	18,508	46,954	
05/17/2022	20,676	46,500	
05/18/2022	23,079	40,832	
05/19/2022	21,505	49,395	
05/20/2022	17,334	43,077	
05/21/2022	19,006	38,227	
05/22/2022	14,585	21,130	
05/23/2022	17,554	54,179	
05/24/2022	20,867	44,140	
05/25/2022	20,545	39,370	
05/26/2022	20,623	50,347	
05/27/2022	17,041	42,310	
05/28/2022	16,397	34,253	