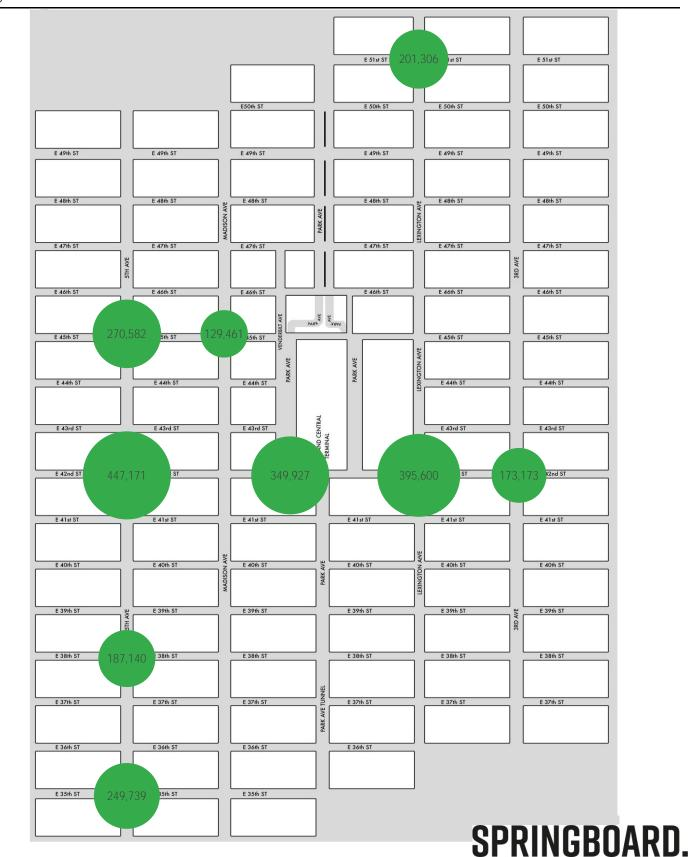
July 2020. 06 Jul 2020 - 02 Aug 2020 Pedestrian Report Grand Central Partnership

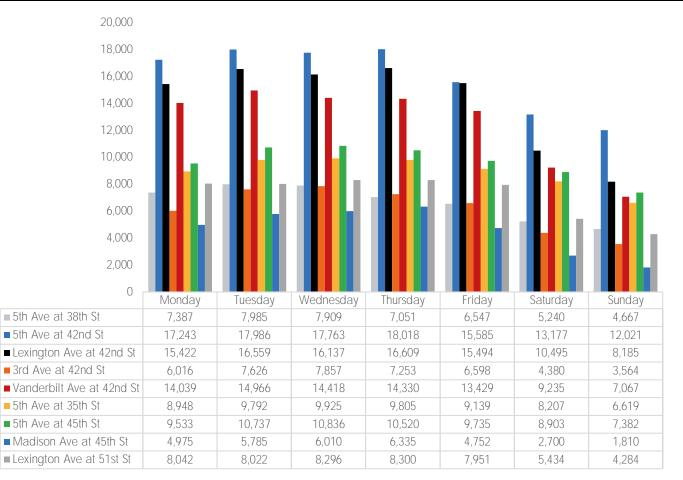




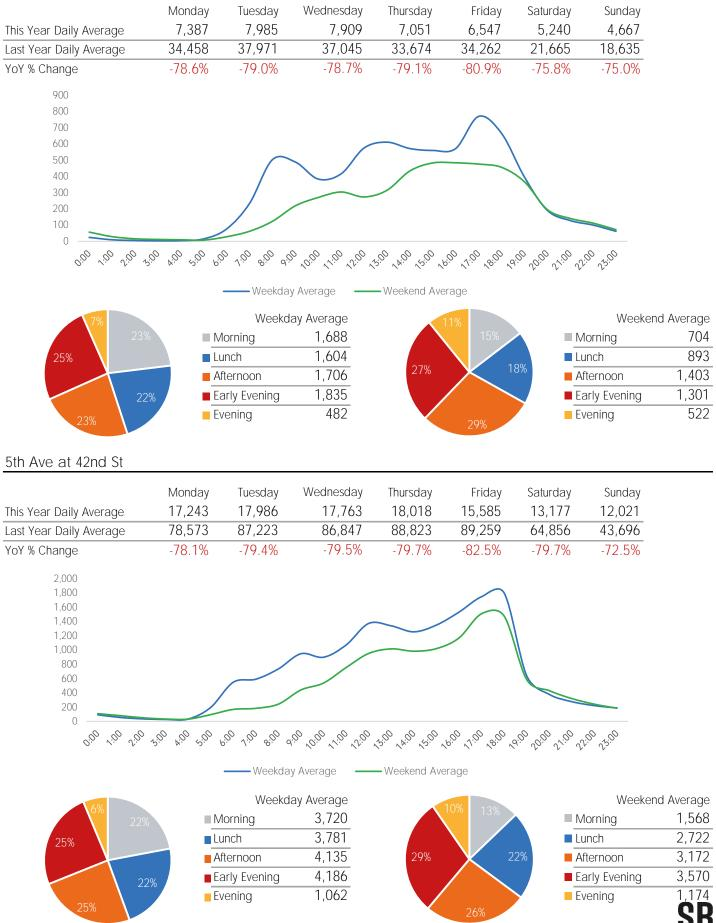
Мар



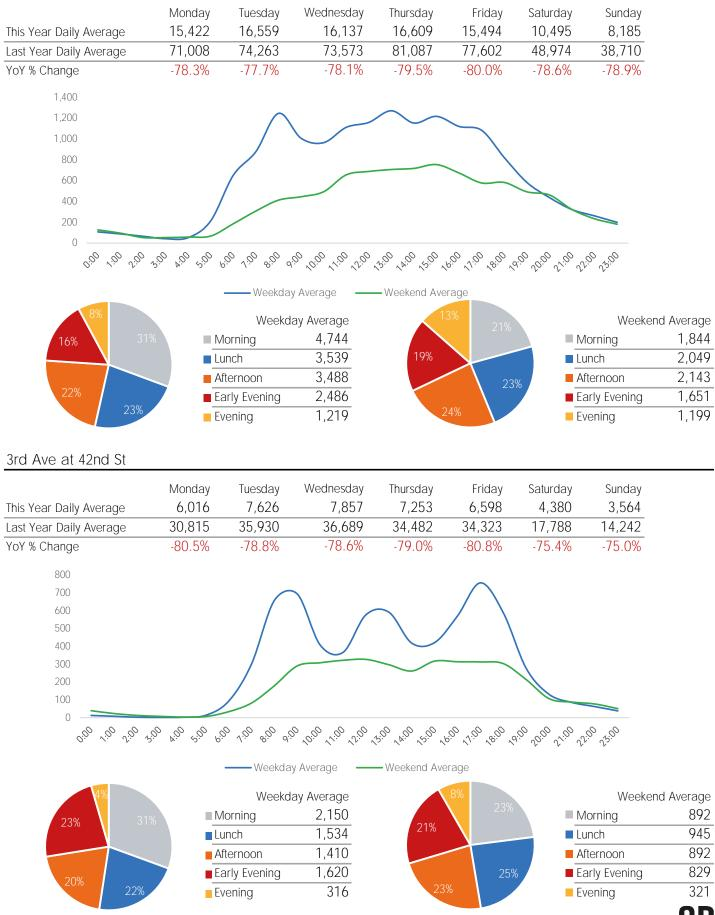
Average Pedestrian Counts by Weekday



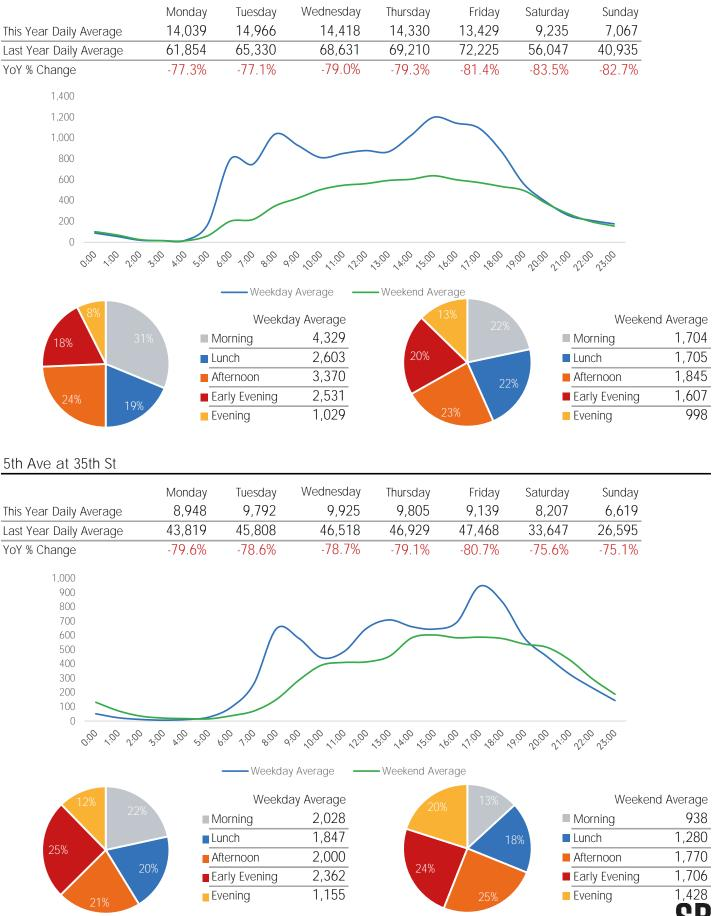
5th Ave at 38th St



Lexington Ave at 42nd St

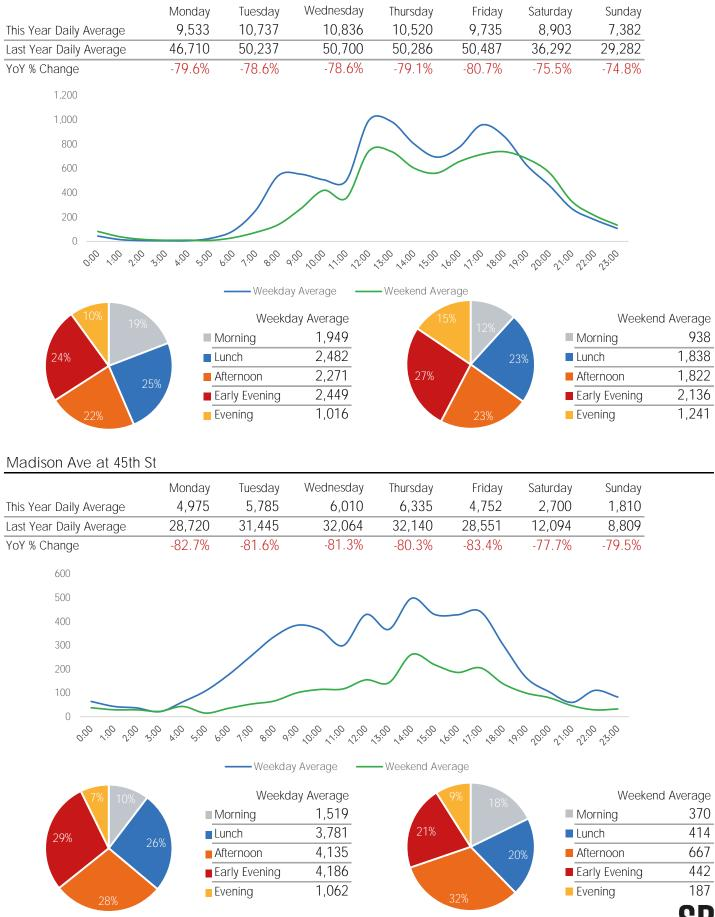


Vanderbilt Ave at 42nd St



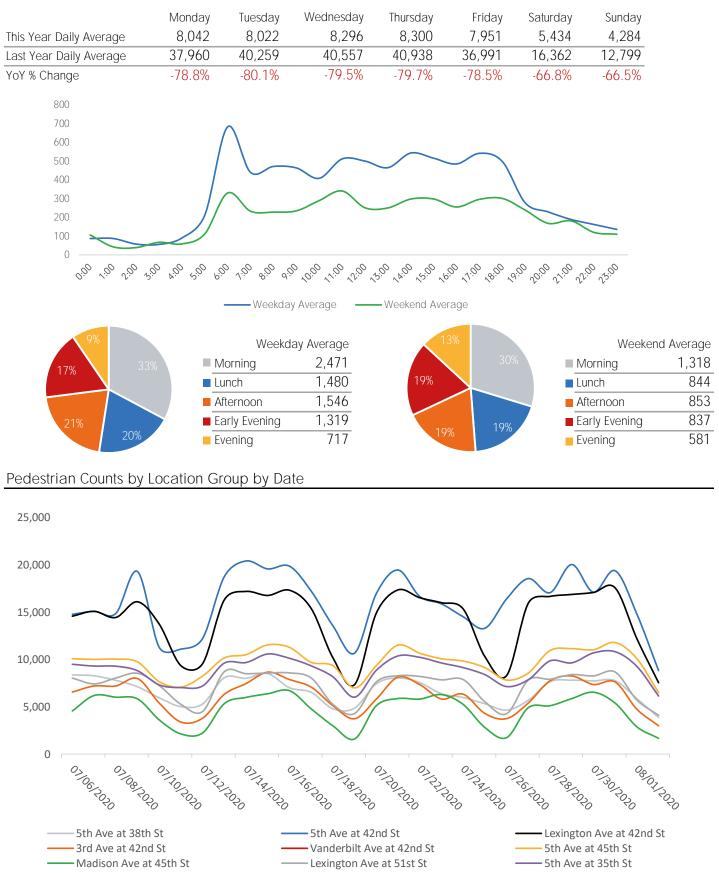
SB

5th Ave at 45th St



SB.

Lexington Ave at 51st St



Pedestrian Counts by Location Group by Date

	5th Ave at 38th St	5th Ave at 42nd St	Lexington Ave at 42nd St	3rd Ave at 42nd St	Vanderbilt Ave at 42nd St	5th Ave at N 45th St	Madison Ave at 45th St	Lexington Ave at 51st St	5th Ave at 35th St
07/06/2020	8,360	14,756	14,562	6,549	13,871	10,074	4,556	8,024	9,480
07/07/2020	8,263	15,077	15,072	7,190	13,739	9,997	6,185	7,414	9,294
07/08/2020	7,784	14,847	14,427	7,193	13,715	10,028	6,009	8,029	9,281
07/09/2020	7,106	19,273	16,083	7,973	14,301	9,735	5,831	8,535	8,805
07/10/2020	5,944	11,274	13,727	5,389	13,115	7,648	3,611	7,233	7,305
07/11/2020	5,008	11,081	9,331	3,382	7,605	7,071	2,130	5,253	7,022
07/12/2020	5,291	12,218	9,557	3,788	8,102	8,239	2,236	4,499	7,199
07/13/2020	8,071	18,741	16,293	6,315	14,702	10,151	5,332	8,703	9,611
07/14/2020	7,999	20,392	17,177	7,447	15,052	10,501	5,986	8,490	9,669
07/15/2020	8,501	19,552	16,751	8,652	14,683	11,531	6,367	8,562	10,570
07/16/2020	7,000	19,842	17,302	7,871	14,365	11,263	6,695	8,572	10,116
07/17/2020	6,521	17,209	15,375	7,073	12,701	9,689	4,773	8,039	9,314
07/18/2020	4,784	13,549	10,172	5,111	8,894	9,335	2,987	5,250	8,157
07/19/2020	4,857	10,665	7,348	3,735	6,796	6,985	1,600	4,281	6,013
07/20/2020	7,431	16,944	14,892	5,807	13,273	9,341	5,111	7,621	8,847
07/21/2020	8,038	19,432	17,338	8,133	14,940	11,514	5,864	8,276	10,363
07/22/2020	7,545	16,638	16,512	7,336	14,530	10,652	5,808	8,199	10,216
07/23/2020	6,373	15,863	15,985	5,818	13,583	10,065	6,280	7,839	9,621
07/24/2020	5,968	14,499	15,324	6,324	13,765	9,823	5,241	7,869	9,130
07/25/2020	5,312	13,286	10,287	4,291	10,217	9,131	2,806	5,523	8,388
07/26/2020	4,648	16,385	8,295	3,744	6,809	7,815	1,736	4,253	7,131
07/27/2020	5,685	18,531	15,940	5,394	14,309	8,564	4,901	7,818	7,855
07/28/2020	7,640	17,044	16,650	7,732	16,131	10,934	5,104	7,906	9,841
07/29/2020	7,806	20,014	16,857	8,248	14,743	11,134	5,855	8,392	9,634
07/30/2020	7,725	17,095	17,065	7,348	15,069	11,018	6,532	8,254	10,679
07/31/2020	7,753	19,358	17,550	7,606	14,135	11,780	5,381	8,663	10,807
08/01/2020	5,857	14,790	12,190	4,736	10,223	10,074	2,878	5,708	9,259
08/02/2020	3,870	8,816	7,538	2,988	6,559	6,490	1,666	4,101	6,132